

# **About This Report**

Lockheed Martin is proud to present the 2022 Sustainability Performance Report. This streamlined report focuses on our 2022 performance toward our program goals. More detailed information on our sustainability program can be found on our Lockheed Martin sustainability website. Unless otherwise noted, this report includes global data and activities for the calendar year 2022 from Lockheed Martin's corporate offices and four Business Areas: Aeronautics, Missiles and Fire Control, Rotary and Mission Systems and Space.

This report has been prepared with reference to Global Reporting Initiative (GRI) Standards. Our select GRI and Sustainability Accounting Standards Board (SASB) indices are available on our Environmental, Social and Governance (ESG) Portal.

DNV, an independent, third-party assurance provider, assured this report to a moderate level of assurance under the AA1000 Assurance Standard (AA1000AS). This includes performance on the Lockheed Martin 2025 Sustainability Management Plan goals, select SASB standards and select GRI indicators. Verification details can be found in the 2022 Assurance Statement, which is available on our ESG Portal.

## Propelled by Principle

Lockheed Martin develops innovative technology that enables the growth, resiliency and security of societies around the world. We develop these engineering solutions while upholding our core values to Do What's Right, Respect Others and Perform with Excellence. This is why Lockheed Martin has chosen the theme "Propelled by Principle" to describe our sustainability approach. We are committed to the principles described throughout this report, including integrity, high ethical business standards, workplace safety, employee diversity and inclusion and environmental stewardship. Our principles guide us as we address complex, global challenges and propel toward a brighter future.



Version 1.0

For questions about this report, please contact sustainability.lm@lmco.com.

For more general information on Lockheed Martin, visit our website at www.lockheedmartin.com and social media on the following pages:


















#### **ABOUT THE COVER PHOTO**

The Center for Innovation (also known as The Lighthouse) represents the intersection of Lockheed Martin's commitment to our customers and passion for innovation. Technical experts and mission-focused customers collaborate openly through wargaming, experimentation and analysis to develop advanced solutions to their most pressing challenges. To learn more, visit our website.

#### **Report Contents**

U V	
Leadership Perspectives	3
Sustainability Recognitions	5
2025 Sustainability Management Plan	6
Advancing Resource Stewardship	8
Elevating Digital Responsibility	17
Fostering Workplace Resiliency	23
Modeling Business Integrity	29
2022 ESG Performance Index	32

# Leadership Perspectives

## Message from our Chairman, President and Chief Executive Officer



At Lockheed Martin, our purpose is to ensure those we serve always stay ahead of ready. Our technologies help our customers to strengthen global security, promote scientific discovery and enable progress around the world.

As a team, we are committed to driving responsible growth for shareholders, customers, employees and suppliers. We are unified by our core values – Do What's Right, Respect Others and Perform with Excellence. These values shape our culture, drive our approach to business, encourage our outreach in the community and inspire our commitment to sustainability and environmental stewardship.

In 2022, Lockheed Martin completed the second year of progress on our 2025 Sustainability Management Plan [2025 SMP] – a roadmap to carry out our vital mission.

Lockheed Martin's approach to sustainability includes four priorities:

- Advancing Resource Stewardship: We strive to use resources in the most efficient way possible and to minimize the environmental footprint of our operations.
- Elevating Digital Responsibility: We protect data, privacy and intellectual property and use artificial intelligence in an ethical manner.
- Fostering Workplace Resiliency: We maintain an inclusive and safe environment in which we value individual employees' unique contributions to the success of our team and provide ample opportunities for their professional development and career growth.
- Modeling Business Integrity: We operate ethically and ensure that everyone who works with us – both inside and outside Lockheed Martin – adheres to the same high ethical standards.

Each priority supports a vision to advance our 21st Century Security and OneLM Transformation (1LMX). Today's rapidly evolving 21st century threats require us to accelerate the delivery of integrated and interoperable solutions. To do this, our 1LMX initiative is leveraging digital and business transformation across the company to enhance the speed, agility, insights and value we bring our customers.

This year's Sustainability Performance Report demonstrates our commitment to creating a better and safer world. Our 2022 achievements in support of our long-term sustainability strategy include the following:

 We enhanced our ability to identify, locate, govern, manage and protect sensitive data across the organization by deploying an improved internal intellectual property process for Lockheed Martin Proprietary Information.

- We published our second annual Human Rights Report, demonstrating how our company is committed to upholding human freedom and well-being throughout our operations and supply chain.
- We received a bronze designation from the American Business Awards for diversity and inclusion.
- We expanded our financial contributions to partner with Rocky Mountain Institute, a nonprofit organization dedicated to sustainability, with a special focus on energy and resource efficiency innovation that supports decarbonization.
- We developed our accelerated decarbonization strategy and set new carbon emission reduction and renewable energy goals.

Our sustainability program drives operational improvements by reducing carbon emissions through energy efficiency and the use of renewable energy, as well as reducing water use and waste generation across all Lockheed Martin facilities. To learn more about our approach to championing environmental stewardship through resource efficiency, visit our **website**.

In the pages that follow, you will find more detailed information about our progress toward our 2025 SMP goals. I am proud of our organization's significant accomplishments last year. I am confident that Lockheed Martin will continue to demonstrate how sustainable business practices enable superior solutions for our customers and stewardship of our vital operations for decades to come.

James D. Vaicht

James D. Taiclet

Chairman, President and Chief Executive Officer Lockheed Martin Corporation

# Leadership Perspectives

Key leaders speak to the value of Lockheed Martin's sustainability program and highlight some of our recent achievements.



Our new 2030 decarbonization goals demonstrate our drive for operational excellence. We're accelerating our commitment to environmental stewardship and improving the resilience of our business through financially prudent investments.

Frank A. St. John Chief Operating Officer



Lockheed Martin's sustainability program is built around fostering innovation, integrity and security across our platforms and services. We integrate sustainability throughout our business strategy, including in operations, risk management and product and service designs.

**Leo S. Mackay, Jr.**Senior Vice President, Ethics and Enterprise Assurance



We have an unwavering commitment to sustainable and responsible engineering practices. In 2022, Lockheed Martin collaborated with Carnegie Mellon University and industry to develop artificial intelligence ethical principles training materials and artificial intelligence governance best practices.

Rodney A. Makoske Chief Engineer and Senior Vice President, Engineering and Technology



Lockheed Martin has established sustainable supply chain programs that drive affordability and innovation across our value chain, focusing on creating longlasting, leading opportunities to enhance product stewardship and ethical and social responsibility.

Mark D. Stewart
Senior Vice President, Operations



People are a critical business asset and therefore our people strategy is fundamental to sustaining our company. We understand our performance depends on identifying, attracting, developing, motivating and retaining a highly skilled, diverse workforce.

Greg A. Karol
Senior Vice President and Chief Human
Resources Officer



We are proud to share our 12th annual sustainability report and updated reporting strategy. Our Sustainability Performance Report highlights annual performance results, while our sustainability website details programs and informs stakeholders regularly on significant developments.

**Heather D. Daniels**Vice President, Environment, Safety, Health and Sustainability

# 2022 Sustainability Recognitions

Dow Jones Sustainability Indices

Powered by the S&P Global CSA

Dow Jones Sustainability Indices World Index and North American Index Ranking



JUST Capital: Included in the JUST 100 for fourth consecutive year



ENERGY STAR
2022 Partner of
the Year Sustained
Excellence Award



Department of Labor 2022 HIRE Vets Gold Medallion Award

- Forbes' Best Employers for New Grads
- Forbes' Best Employers for Diversity
- Forbes' America's Best Large Employers
- Forbes' #1 for Workers in Aerospace and Defense
- Forbes' Best Employers for Veterans
- Forbes' World's Best Employers
- Forbes' America's Best Employers by State
- Ranked in the Top 100 of JUST Capital's 2022
   Workforce Equity and Mobility Ranking
- Minority Engineer Reader's Choice Awards' Top 50 Employers for Minority Engineers
- American Business Awards' Bronze Award for Diversity and Inclusion
- LinkedIn Top Companies to Grow Your Career

- Equal Opportunity Reader's Choice Awards' Top 50 Employers for Equal Opportunity
- Woman Engineer Reader's Choice Awards' Top 50 Employers for Women
- Named One of Fortune's World's Most Admired Companies
- National Organization on Disability's 2022 Leading Disability Employers
- Military.com's Top 25 Employers for Veterans
- Gold Hermes Award Winner in the Educational Category
- Human Rights Campaign's Best Places to Work for LGBTQIA+ Equality
- Ranked in the U.S. EPA Green Power Partnership National Top 100
- Ranked in the U.S. EPA Green Power Partnership Top 30 for On-site Generation

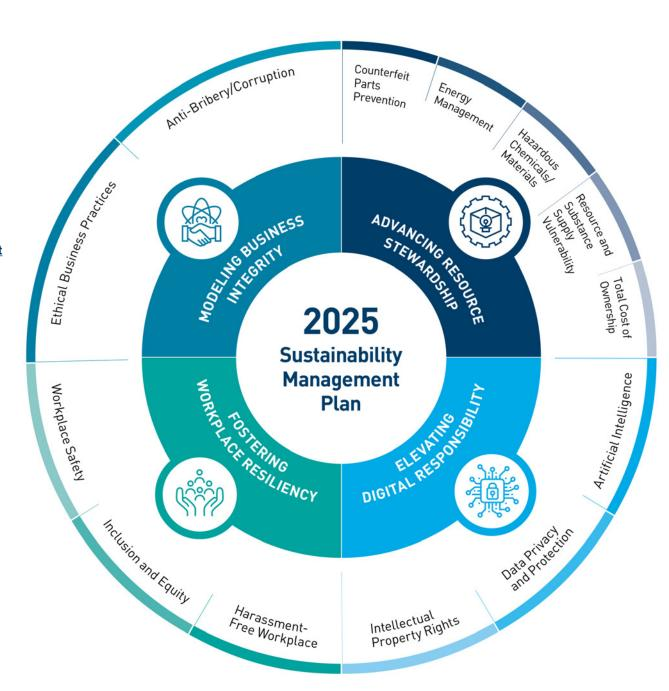


# 2025 Sustainability Management Plan

Our Sustainability Management Plan (SMP) was developed through an extensive **core issues assessment** using stakeholder input and industry trend analysis. The 2025 SMP, established in 2020, guides our sustainability efforts within four priority areas and their associated core issues. These priorities, core issues and goals are evaluated over a five-year cycle.


Goals can be retired or updated, if necessary, based on our progress and the changing needs of our business. We also continually monitor environmental, social and governance risks and opportunities to stay informed of shifting and emerging trends.

To learn more about how we develop and manage our SMP, visit our **website**.



# 2025 Sustainability Management Plan Progress Highlights

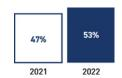
In 2022, we made great strides towards our 2025 Sustainability Management Plan goals. This report summarizes our efforts and annual progress to meet these goals. To learn more about the management of our sustainability goals and see more sustainability program highlights, visit our **website**.





## ADVANCING RESOURCE STEWARDSHIP

By 2030, reduce Scope 1 and 2 carbon emissions per dollar of gross profit by 70%.





## ELEVATING DIGITAL RESPONSIBILITY

100% of data objects identified for common definition in the Lockheed Martin data strategy (Tier 1 Data) and 100% of certified data sources have data stewards assigned by 2022.





## FOSTERING WORKPLACE RESILIENCY

Increase representation of women and people of color enterprisewide through 2025.





## MODELING BUSINESS INTEGRITY

Achieve 100% completion of required employee training on gifts and business courtesies and international business practices annually through 2025.



This goal was retired at the end of 2022, and a new goal was released. Visit our website to learn more.

# Advancing Resource Stewardship

Our commitment to sustainability includes a responsibility to operate our facilities efficiently and to manage our business and our supply chain effectively to reduce carbon emissions, mitigate risk and safeguard valuable resources.

Counterfeit Parts Prevention	
Energy Management	10
Hazardous Chemicals/Materials	14
Resource and Substance Supply Vulnerability	15
Total Cost of Ownership	10

## Counterfeit Parts Prevention

Mission success depends on providing products and services that have trusted reliability, performance and safety. Preventing counterfeit parts from entering Lockheed Martin's supply chain is one way we uphold this commitment to our customers. To learn more, visit our **website**.

#### **Educating Our Suppliers on Counterfeit Parts**

Persistent challenges to the supply chain have increased the risk of counterfeiting. When shortages or a lack of predictability in parts makes it necessary to buy from others outside of the Original Component Manufacturer (OCM) and/or their authorized distributors, the risk of introducing counterfeits increases dramatically. This year Lockheed Martin's Global Supply Chain Operations team engaged in communications with all suppliers globally to build awareness and provide guidance on how to minimize the risk.

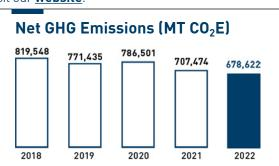


# **Energy Management**

### **Emissions Reduction**

Our Go Green program drives operational improvements by reducing carbon emissions through energy efficiency and use of renewable energy. Investing in capital and operational projects that improve resource efficiency is key to reducing emissions. To learn more, visit our **website**.





#### **Award-Winning Energy Efficiency Projects**

In 2022, our teams completed 78 energy efficiency projects that resulted in annual savings of 26 million kilowatthours (kWh) of electricity and 28,000 million British thermal units (MMBtu) of natural gas, and avoided \$3.1 million in utility and maintenance costs. Examples of projects completed across our business include LED lighting upgrades, continued steam decentralization and building management system upgrades that enable more efficient operations and maintenance.

Thanks to these energy efficiency projects, we earned ENERGY STAR® certification for six buildings in 2022, making us an official member of Certification Nation, a one-time recognition to celebrate ENERGY STAR's 30th anniversary. To earn the ENERGY STAR certification, buildings must be independently verified to operate more efficiently than 75% of similar properties nationwide. ENERGY STAR certified buildings use an average of 35% less energy and are responsible for 35% less carbon dioxide emissions than typical buildings. Lockheed Martin was also awarded ENERGY STAR Top Project for an occupancy sensor project at our Grand Prairie, TX, facility that will avoid approximately \$193,000 in electricity costs annually and reduce electricity usage by 3.2 million kWh, enough

electricity to power approximately 440 homes for one year, according to the **ENERGY STAR equivalency calculator**. This award-winning project is just one example of the dozens of energy efficiency projects completed in 2022.



- We set our ambitious carbon emission reduction target using a methodology established by the Center for Sustainable Organizations to exceed science-based target requirements. The Paris Agreement's goal is to limit global warming by the end of the century to well below 2°C of pre-industrial levels and preferably to 1.5°C. Our carbon emissions target is expected to outperform the Center for Sustainable Organizations model criteria for aligning with a 1.5°C outcome in the long term.
- This goal was retired at the end of 2022 and a new goal was released. Visit our website to learn more.

## Renewable Energy

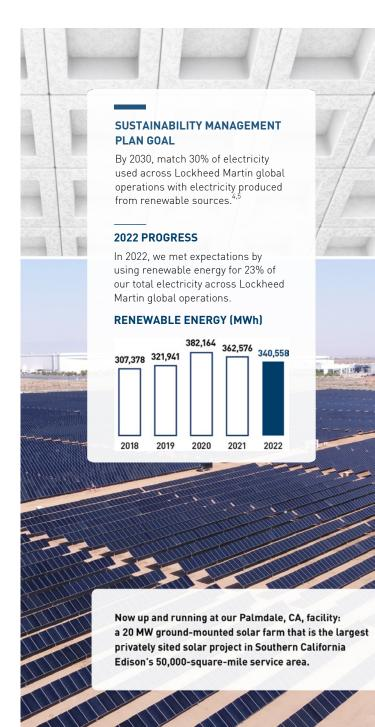
Renewable energy strengthens the resiliency of our facilities, our relationship with our customers and our engagement with employees. Renewable energy is a key facet of our Go Green program, which drives operational improvements by reducing carbon emissions. To learn more, visit our **website**.

### Renewable Energy in Our Global Operations

Since 2008, Lockheed Martin has installed 15 on-site solar systems, for a total of 31.5 megawatts (MW) of capacity. Examples include the 90 kilowatt (kW) and 751 kW solar photovoltaic systems at our Nowra, Australia, and Mielec, Poland, facilities, respectively. The Nowra system provides 30% of the facility's energy requirements and the Mielec system results in a utility cost savings of \$210,000 per year and reduces carbon emissions by 461 metric tons of carbon dioxide equivalent (MTCO2e).



Via a combination of on-site or off-site generation, and excluding large hydropower in alignment with the Green-e Renewable Energy Standard for Canada and the United States.



<sup>&</sup>lt;sup>5</sup> This goal was retired at the end of 2022, and a new goal was released. Visit our **website** to learn more.



## **Green Buildings**

Green buildings reduce our impact on the natural environment, lower life-cycle operating costs and enhance occupant well-being. Lockheed Martin's corporate policy on green buildings requires the United States Green Building Council's LEED® Silver certification as the minimum standard for new construction and major renovations. For existing buildings, we seek ENERGY STAR certification to demonstrate operational energy efficiency. To learn more, visit our website.

#### First LEED Certification for Our Camden, AR, Facility

In 2022, our Camden, AR, facility received LEED Silver certification for a newly constructed 18,000-squarefoot office building. Construction included ENERGY STAR rated equipment, LED lighting, materials with high sustainability ratings, low-emitting materials and environmentally safe construction practices. The design maximizes the use of natural light and air flow, and employs occupancy monitoring to increase the overall efficiency of the building.



## **Addressing Climate Risk**

Lockheed Martin has a multipronged approach to addressing climate risk. We have accelerated our greenhouse gas (GHG) emission reduction and renewable energy targets, and we continue to pursue innovative carbon removal opportunities. To learn more, visit our **website**.

# Updated Task Force on Climate-Related Financial Disclosures Report

Climate-related risk and opportunity drivers are key considerations for our long-term success and resiliency as a leader in global security and aerospace. We believe it is our responsibility to understand and actively address how those drivers will affect our business. Our Task Force on Climate-related Financial Disclosures (TCFD)-aligned Climate-Related Risks and Opportunities report summarizes Lockheed Martin's latest climate risk analysis, assessing operational and financial risks to our operations and supply chain.

#### Partnering with The Nature Conservancy to Support Coastal Resilience

In 2021, Lockheed Martin committed \$2 million to a three-year partnership with The Nature Conservancy in support of a project that will protect 4,000 acres of land along Maryland's Eastern Shore. The project is part of the Department of Defense's (DOD) Readiness and Environmental Protection Integration Challenge, which aims to strengthen the resiliency of the DOD's vital U.S. infrastructure. In 2022, Lockheed Martin's funding supported The Nature Conservancy's coastal resiliency efforts and helped establish a pilot Coastal Resilience Easement program. These easements aid in the healthy landward migration of tidal marshes to protect coastal areas while simultaneously preserving landowner cultural and financial interests



#### SUSTAINABILITY MANAGEMENT PLAN GOAL

Annually increase carbon removal technology installation, investment and support through 2025.<sup>6</sup>

#### 2022 PROGRESS

In 2022 we continued to assess climate tech start-up firms for potential LM Ventures investment. While no investment opportunities were identified, Space partnered with one firm for response to a NASA request for information related to wildfire science and disaster mitigation technology.

#### SUSTAINABILITY MANAGEMENT PLAN GOAL

Offset 100% of carbon emissions resulting from business-related travel by 2025.

#### **2022 PROGRESS**

A revision of this goal is still under review.

Examples include afforestation, reforestation, direct air capture and habitat restoration.

# Hazardous Chemicals/Materials

Reducing hazardous chemicals in our products helps Lockheed Martin stay ahead of increasing global chemical regulations and restrictions. Through proactive management of hazardous chemicals in our products and manufacturing processes, we are reducing regulatory risks and protecting our employees, customers and the environment. We are also upholding commitments to our customers and maintaining a competitive position for new business opportunities. To learn more, visit our website.

#### **Design for Sustainability - Restricted Chemicals Avoidance Tool**

Our Design for Sustainability working group, led by employees from Engineering & Technology, collaborates across business areas and functions to develop capabilities that inform product design engineers about restricted chemicals during the product design phase. The working group developed a prototype restricted-chemicals-avoidance tool that will interface with product design tools to help reduce the use of hazardous chemicals by building early awareness into Lockheed Martin's product design processes. In 2022, this tool was tested and refined through a pilot program with Rotary and Mission Systems and will soon be expanded to other business areas. This tool will help us meet regulatory and customer requirements, reduce risk and costs associated with redesign and increase the sustainability of our products.

#### **Industry Collaboration**

In 2022. Lockheed Martin continued our active engagement with the International Aerospace Environmental Group (IAEG) in the area of hazardous chemicals and materials. We took on a leadership role in IAEG Work Group 2 -Replacement Technologies, which aims to bring aerospace and defense companies together to reduce the cost and risk of investigation of alternatives to hazardous chemicals and materials. Additionally, Lockheed Martin engineers actively participated on the project teams to provide input into advancing the replacement project efforts for non-chromated alternatives. These actions support both our own efforts and industry-wide efforts across the value chain to deliver more sustainable products.

SUSTAINABILITY MANAGEMENT PLAN GOAL Annually reduce the amount of Lockheed Martin Priority Chemicals used per unit sold of Lockheed Martin's top five (by sales) programs through 2025.7 Annually reduce the amount

of Lockheed Martin Priority Chemicals used per dollar of sales revenue across business areas through 2025.7

#### 2022 PROGRESS

In 2022, we stood up the Product Chemical Composition Module, which enhances product-level

chemical tracking and reporting, in two business areas: Rotary and Mission Systems and Aeronautics. We also increased our participation in industry collaboration efforts to advance available alternatives across the value chain. Lockheed Martin Priority Chemicals are defined as chemical substances that are prohibited from use in Lockheed Martin's products and processes or cannot be used in new applications or programs and are referenced in our internal corporate policy, Restrictions on the Use of Chemical Substances in Products and Processes. Updates to these lists of chemicals are completed annually. A waiver process is included in the procedure for cases where the Lockheed Martin Priority Chemical cannot be substituted.

# Resource and Substance Supply Vulnerability

The objective of sustainable supply chain management at Lockheed Martin is to ensure the alignment of our supplier's social, ethical, environmental, safety and health responsibilities with our own sustainability commitments. As a downstream user of critical mineral resources, it is challenging to trace the upstream origins of all of our product components. When we know the origin of the raw materials we depend on, we can make active purchasing decisions to reduce environmental and social risks in our value chain. To learn more, visit our **website**.



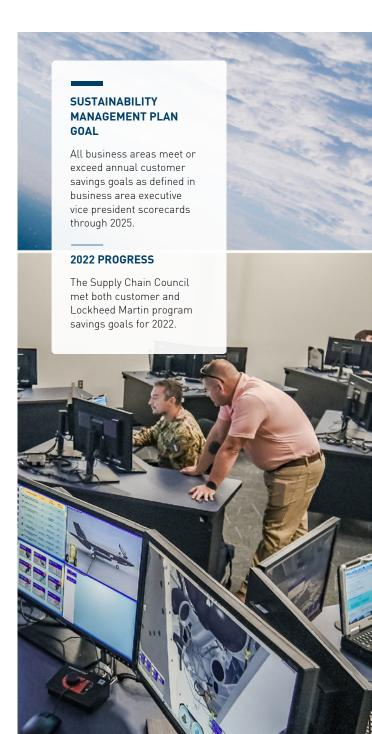
# Total Cost of Ownership

Maintaining product and service affordability for our customers is crucial to the longevity of our programs. With approximately 60% of product cost coming from our supply chain, the tracking and improvement of savings by our supply chain team contributes to competitive positioning for Lockheed Martin's future procurement efforts. To learn more, visit our **website**.

## Sikorsky CH-53K® Affordability Efforts

This year, the Sikorsky supply chain team successfully controlled cost growth on the CH-53K heavy lift helicopter. The team developed new, affordable sources for major components and, at the same time, increased the amount of material bundled across contracts. These efforts mitigated the impact of macroeconomic market conditions while yielding significant savings that will benefit both domestic and international customers for years to come.





MITIGATION



# Elevating Digital Responsibility

ESG Performance Index

Building a reputation for trust and integrity includes a strong commitment to digital responsibility. In an increasingly connected world, we remain committed to safeguarding data and setting standards for the use of artificial intelligence. We provide ongoing training and resources for our employees to support this commitment.

Artificial Intelligence	18
Data Privacy and Protection	19
Intellectual Property Rights	22



# Artificial Intelligence

Lockheed Martin is committed to driving the use of artificial intelligence (AI) in an equitable and transparent way. We are ensuring that our actions have the appropriate defined ethical boundaries at the start to deliver aligned capabilities, meet customer requirements, protect the safety of stakeholders and avoid reputational risk. To learn more, visit our **website**.

# Partnership with Carnegie Mellon University

Lockheed Martin continues to partner with Carnegie Mellon University (CMU), a leader in Al and robotics and a partner to both the Pentagon's Joint Artificial Intelligence Center and the Department of Defense's Chief Digital and Artificial Intelligence Office. Therefore, CMU was an ideal partner to act as third-party reviewer for our AI ethical principles training materials. CMU provided feedback and validated our proposed training content, ensuring that Lockheed Martin remains at the forefront of ethical Al. Based on CMU's feedback, we modified our language to create more consumable content for our engineering talent and published enhanced policy language in 2022. Lockheed Martin also partnered with the CMU Software Engineering Institute to update our policy on Ethical Development and Use of Artificial Intelligence to better reflect our position as both consumers and exporters of Al technology.

#### **Industry Collaboration for Ethical AI**

Lockheed Martin expanded our engagement with the U.S. Department of Defense's Defense Advanced Research Projects Agency (DARPA) in 2022 by participating in the Virtuous Al workshop created in partnership with the Institute for Defense Analyses (IDA). This workshop meets monthly and includes participants from nine aerospace and defense industry leaders. Lockheed Martin has taken a leadership position in organizing and shaping this community of practice, which encourages collaboration and sharing of best practices. Some key topics covered include assurance cases demonstrating responsible use of AI and AI governance best practices. One outcome of Lockheed Martin's participation has been the identification of a need for an AI ethics proving ground, where algorithms can be tested and evaluated objectively and compared to other capabilities. DARPA and IDA are now working to make this idea a reality.

# Data Privacy and Protection

Lockheed Martin empowers employees to take a proactive role in protecting data. From documented privacy policies to annual internal assessments that are supported by a formal network of privacy leaders throughout the enterprise, our corporate privacy program continues to evolve to meet new challenges and address the changing regulatory landscape. For example, new hires complete privacy awareness training as part of the onboarding process, and all employees complete sensitive-information-protection training each year as part of their compliance training plan. In support of this commitment to the protection of data, Lockheed Martin is also focused on expanding data literacy and digital responsibility. To learn more, visit our website.

## **Data Literacy and Data-Centric Practices**

In an increasingly data-driven world, we help Lockheed Martin employees understand their part in protecting, working with, analyzing and communicating with data. We continue to expand data literacy and data-centric practices to empower an interconnected and intelligent data-informed enterprise. We provide the skills employees need to make our business faster and more efficient and to protect the value proposition of our initiatives to increase our competitive advantage. We also leverage data as a strategic asset to communicate more effectively, drive innovation and continue to deliver on our customers' missions.





# Environment, Safety and Health Cohort Learning

In 2022, our Chief Data & Analytics Office collaborated with the Environment. Safety and Health (ESH) team to create a tailored, 16-week cohort learning experience focused on data literacy, ESH use cases and ESH common systems. Participants used our existing online data learning platform to complete self-paced training and were asked to apply their learnings in their job function each week. This was complemented by weekly live office hours where employees could ask questions and dive deeper into concepts applicable to their roles. These office hours were also used to showcase ESH data-driven efforts within each business area, which stimulated cross-functional collaboration. Examples include best practice sharing on data-driven solutions to injury prevention efforts, such as slip-and-fall hazard mitigation, and cumulative ergonomic risks in multiple work processes.

#### Integration of Our Online Data Learning Platform

Lockheed Martin's Enterprise Learning & Development team procured an online learning platform that focuses on data analytics, data science and artificial intelligence/machine learning (AI/ML) for all skill levels and roles. In 2022, we continued to integrate the new platform into our existing enterprise Atlas Learning platform. This integration allows employees to search for data courses within Atlas Learning and get credit for their training to promote data literacy learning. As of 2022, over 13,000 employees have joined the platform, with active users logging over 30,000 hours of learning this year.

#### Artificial Intelligence/Machine Learning with Real World Applications

In 2022 we updated our Al/ML training program, making it more agile. We did this by dividing the program into two parts. The first part of the training is focused on teaching employees about AI/ML to provide a baseline level of knowledge and hands-on capability with theoretical data sets. The second part of the training consists of a capstone project in which employees take a real data problem from their work area and explore potential AI/ML solutions using the knowledge they gained during part one, while being supported by a mentor. The goal of this approach is to bridge the gap between foundational machine learning knowledge and real-world application and encourage the use of Al outside of typical domains of application.



## **Tier 1 Data**

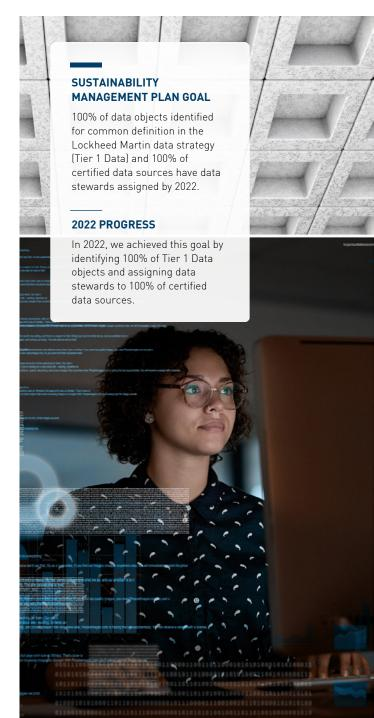
Lockheed Martin regards data as a strategic asset and is committed to its responsible governance and management. We are optimizing how we extract value from data by improving interoperability and data quality, while minimizing data sensitivity risk.

Tier 1 Data, a set of common and agreed-upon definitions for terms and their data equivalents, is a key aspect supporting our transition to a model-based enterprise. Examples of such defined terms for Lockheed Martin include program, employee, customer and supplier. When we establish common governing definitions for terms, it enables any employee creating data in an information technology system to align to the common definition. Once every system has adopted the definition, we can allow data to move through those systems while experiencing minimal translation issues. Additionally, Tier 1 Data is a significant enabler of digital responsibility because it improves our ability to identify, locate, govern, manage and protect sensitive data.

In 2022, we identified and finalized a list of Tier 1 Data elements and established preliminary definitions. We then assigned data stewards to each element and kicked off a working group to formalize definitions for all Tier 1 Data identified and set business requirements for these enterprisewide elements. Looking ahead, we have started to explore our data strategy for Tier 2 Data, data governed at the business area level, to facilitate greater cross-functional collaboration.



As stated in our enterprise reference architecture, a model-based enterprise is an organizational approach that connects and consumes product data seamlessly, eliminating functional and system silos and limiting the usage of transactional systems by leveraging datarich models.



# Intellectual Property Rights

Our intellectual property Sustainability Management Plan goal is focused on defining and implementing heightened categories of protection for critical types of Lockheed Martin Proprietary Information, which includes the new designations of Restricted Use Only and Restricted Internal Use Only. This increases our ability to protect intellectual property as a business asset and maximize our competitive position. To learn more, visit our website.

The intellectual property protection processes and policies deployed to support this goal are now used to support corporate engineering functions. They are also accessible to any entity across the enterprise to identify data or information that requires additional safeguards.

Our achievement of this goal enhances data security, reduces the possibility of inadvertent or intentional disclosure and enables the balance of Lockheed Martin interests to protect our critical technology while delivering needed information to our customers.

We conduct periodic internal reviews to revisit designated categories across all programs to assess whether the information still qualifies for its specific designation or if updates are required. We continuously evaluate and update our processes and policies as the enterprise evolves and remain committed to safeguarding data in all forms.





24

25

26

Harassment-Free Workplace

Inclusion and Equity

Workplace Safety

Lockheed Martin takes pride in our core values to Do What's Right, Respect Others and Perform with Excellence. These core values are underpinned by our **Code of Ethics and Business Conduct** and corporate policies on Harassment-Free Workplace and Nondiscrimination and Equal Employment Opportunity. We require all employees to complete annual harassment-free workplace training. Additional related training is required for specific employees based on function and level. To learn more, visit our website.

#### **Instructor-Led Trainings**

Not only can employees now take the self-paced Upstander Campaign training in Atlas Learning, but their leaders can request instructor-led bystander intervention training for their teams. This training provides a more in-depth education on how to stop or respond to harassment, discrimination, retaliation or other inappropriate conduct. Our goal is to empower our employees to be upstanders in these situations. In 2022, the commitment of our leaders to a harassment-free workplace was demonstrated by the leaders' requests for instructor-led training, resulting in almost 3,300 employees being trained.



#### SUSTAINABILITY MANAGEMENT **PLAN GOAL** All Lockheed Martin employees participate in at least one bystander intervention training workshop by 2025. 2022 PROGRESS In 2022, we integrated the Upstander Campaign into our digital training platform, Atlas Learning, where it can now be accessed by all employees. This year, 3,600 employees voluntarily completed bystander intervention training, through a combination of instructor-led and self-paced training, which will be made mandatory and assigned to 100% of employees globally in 2023. **EMPLOYEES WHO** VOLUNTARILY **COMPLETED TRAINING**

3.600

2022

2,700

2021

# Inclusion and Equity

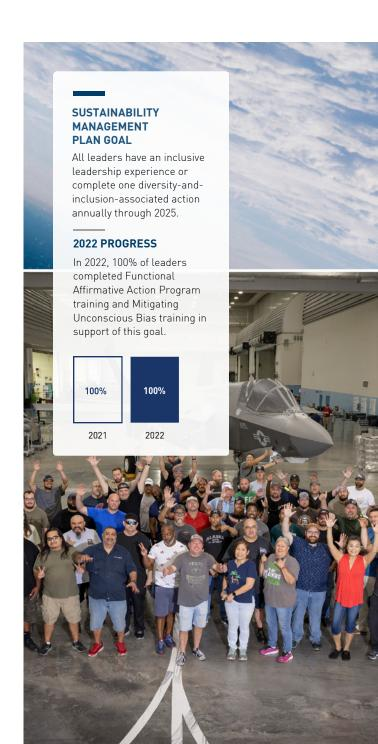
Our diversity and inclusion strategy is built into the fabric of our core values and is imperative to our success. We know that Lockheed Martin's diverse and inclusive workforce enhances our collective power and our ability to recognize, value and draw upon unique perspectives and experiences to drive innovation and address our customers' toughest challenges. Our strategy is underpinned by strong policies, which protect employees and exemplify the inclusive culture we strive to foster. To learn more, visit our **website**.

## **Inclusive Leadership**

Our focus on inclusion training for our leaders began over a decade ago when feedback from employees indicated the opportunity for improvement. We believe inclusive teams produce the best work and are a key building block to a company culture where all employees feel a sense of belonging. Through our robust inclusive learning strategy, we seek to develop key inclusive behaviors in employees and leaders and address employee needs at every level of the organization. As a result, we developed a full suite of trainings and tools to educate our leaders on inclusivity so they can empower employees to reach their full potential, give them the tools they need, create an inclusive culture and reinforce its importance.

#### **INCLUDE Diversity and Inclusion Training**

As part of our four-pronged approach, which aims to build diversity and inclusion capabilities in individuals, teams, leaders and executives, in 2022, we rolled out a new flagship training for U.S.-based people leaders. This new offering complements our existing inclusive training portfolio and offers applied neuroscience concepts as the foundation to develop and promote inclusive behaviors. While some existing trainings, such as Leading Diverse Teams, provide real-world case studies for practicing inclusive behaviors when managing teams, this latest addition to the portfolio offers the scientific theoretical frame for understanding and activating a culture where everybody belongs. This new training has been integrated into our core enterprisewide initiatives, which foster a growth mindset and flexibility to manage hybrid teams and enable Lockheed Martin to become more resilient, innovative and agile.

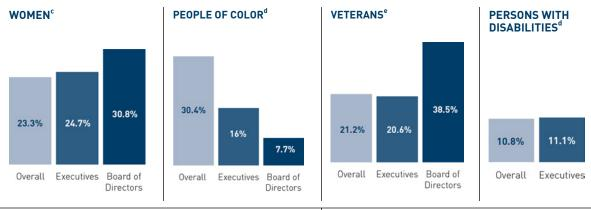


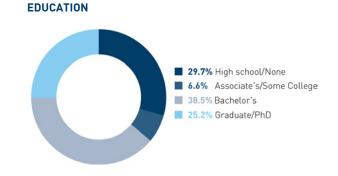
## **Workforce Diversity**

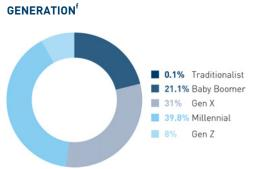
We actively pursue increasing the number of employees from underrepresented groups in our workforce. While we have made progress, we know that we still have work to do. Representation is one measurement of our progress toward a more diverse and inclusive workforce. To learn more, visit our **website**.

#### WORKFORCE PROFILE<sup>a,b</sup>

For full details on our 2022 Workforce Demographics, visit our 2022 ESG Performance Index.







- <sup>a</sup> All data as of December 31, 2022, except for Board of Directors metrics, which are as of January 1, 2023. For more information on Lockheed Martin's workforce demographics, please visit our EEO-1 Reporting <u>website</u>.
- Executive is defined as director-level (one level below vice president) or higher.
- Based on employees who self-identify. Excludes casual workers, interns, co-ops and employees of certain subsidiaries and joint ventures.
- d Based on employees who self-identify. Includes only U.S. employees and expatriates. Excludes casual workers, interns, co-ops and employees of certain subsidiaries and joint ventures. As defined by the U.S. Equal Employment Opportunity Commission.
- e Based on employees who self-identify. Includes only U.S. employees and expatriates. Excludes casual workers, interns, co-ops and employees of certain subsidiaries and joint ventures.
- f Includes U.S. employees, local country nationals and expatriates. Excludes casual workers, interns, co-ops and employees of certain subsidiaries and joint ventures.

#### **Honoring the History of Juneteenth**

To celebrate Black History Month, Lockheed Martin was honored to host Ms. Opal Lee, often described as the "grandmother of Juneteenth," in a global webcast open to all employees. Ms. Lee raised awareness for, and mobilized Lockheed Martin's commitment to, deepening a culture of inclusion by reminding employees of the history of the emancipation of enslaved people in Texas and the unifying effect of understanding that, "none of us are free until we are all free." Ms. Lee recounted the symbolic walking campaign she led at the age of 90 to Washington, D.C., to make Juneteenth a federal holiday.

#### International Employee Resource Groups

In 2022, we saw tremendous growth in our international Employee Resource Groups (ERGs). These groups are the international counterparts of our existing U.S.-based Business Resource Groups (BRGs). This year, 11 new ERGs were created in countries such as Colombia, Poland and Canada. We saw particular growth in ERGs focused on our female employees. In Poland, the Women's Impact Network facilitated its first-ever event titled, "Fireside Chat on the Impacts of the War in Ukraine."

#### Workplace Reasonable Accommodation Process Tool

In 2022, Lockheed Martin launched the Workplace Reasonable Accommodations Process (WRAP) tool to track and streamline accommodation requests from the initial inquiry to disposition and notification to the employee. WRAP simplifies administration and case management and improves the process for requesting reasonable accommodations. It automates the processes for submitting and reviewing medical and religious accommodation requests and standardizes the accommodation management process. It also helps ensure compliance with Lockheed Martin's accommodation policies and applicable laws. The WRAP tool helps facilitate the accommodation process consistently across the enterprise and improves the work experience for employees.

#### **Supporting Veterans**

In 2022, Lockheed Martin's Military Relations team attended over 100 virtual and in-person military job fairs and networking events across the country, connecting with more than 5,900 job seekers. The Military Relations team continued to expand our veteran recruiting partnerships investing over \$120,000 in groups that help veterans with job placement, including Hiring Our Heroes, Student Veterans of America, Service Academy Career Conferences, Corporate Gray and Recruit Military. Additionally, our Social Impact team donated \$250,000 to the U.S. Chamber of Commerce Foundation's Hiring Our Heroes for its Corporate Fellowship and Military Spouse Fellowship programs. Our BRG for veterans, Military Veteran, held its 11th annual Leadership Forum which focused on such topics as mentoring veterans and mental health.



# Workplace Safety

The Lockheed Martin Safety and Health program goes beyond compliance to optimize Lockheed Martin operations through targeted safety, health and wellness opportunities designed to ensure safe work conditions, a healthy work environment, promote workforce resiliency and enhance business value. We make a difference, together with our stakeholders to integrate, enable and instill core safety and health competencies for workplace design, work practices and for workers to ensure successful implementation of the corporation's mission. To learn more, visit our **website**.

#### **Target Zero Leader Program**

Our Target Zero (TZ) Leader program continues to inspire leaders to engage with employees on the important topics of safety and employee well-being as high leader engagement has been shown to generate safer and more resilient employees, resulting in better business outcomes. In 2022, to assist in promoting leader engagement, we rolled out an initiative to encourage leaders to hold a safety moment at the beginning of each meeting. These "Meeting Safety Moments" are housed within a repository of health and safety messages created for leaders to focus purposeful, tailorable discussions with their teams. Leaders then log their efforts in the TZ Leader mobile or desktop application and receive recognition for their milestone achievements based on the number of activities they complete. To encourage participation in this program, all leaders are sent a weekly reminder email and receive a monthly safety moment achievement summary. Leaders can also use the app to reward employees for their Target Zero<sup>11</sup> efforts.

#### Celebrating 10 Years of Ergo Cup

We held our 10th annual Lockheed Martin Ergo Cup competition in 2022. This competition fosters innovation of new ergonomic practices and processes to minimize ergonomic stressors experienced in the workplace. Individuals, teams, departments, facilities and business areas are encouraged to submit ergonomic innovations that have been designed and implemented. In 2022, the winning project was submitted by our Manassas, VA, Rotary and Mission Systems facility. The team proposed an innovative solution to a production process that posed a tremendous ergonomic risk for employees. By employing an autonomous mobile robot with a grounded cart, the solution eliminated manual lifting and provided several other efficiencies that streamline the process and improve safety.

Since its initiation in 2004, the Lockheed Martin Target Zero program has focused employees and leaders in the direction of injury prevention to protect our most important asset: our people. Our approach to drive improvement encompasses education, leader accountability and employee engagement through a variety of safety and health programs and initiatives.



<sup>&</sup>lt;sup>9</sup> Lost days severity rate is calculated as a function of the number of days away from work due to an injury or illness per 100 employees.

The 2022 severity rate without occupational COVID illnesses was 4.00, which was within goal. The 2022 severity rate including occupational COVID illness was 5.45. No other identified trends impacted our 2022 performance. The 2021 severity rate without occupational COVID illnesses was 4.32, which was within goal. The 2021 severity rate including occupational COVID illness was 5.81. No other identified trends impacted our 2021 performance

# **Modeling Business** Integrity

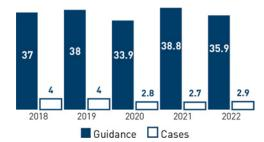
Earning and maintaining the trust of our stakeholders is essential to our business. We are proud of our culture of integrity and work to create an environment that supports ethical behavior and empowers employees to speak up with concerns. We are deeply committed to doing business the right way and strive to strengthen our programs to ensure our employees and anyone who works with us adheres to the same high ethical standards.

Ethical Business Practices	30
Anti-Bribery and Corruption	31

## **Ethical Business Practices**

A core component of an effective ethics program is ensuring employees feel empowered to raise concerns to their leader or Ethics Officer for guidance or to report potential misconduct. Promptly responding to concerns promotes trust and accountability in the workplace. Lockheed Martin's sustained reputation for ethical conduct instills confidence in our customers and suppliers and helps attract and retain high-quality employees whose values and integrity align with the company. To learn more, visit our **website**.

#### ETHICS CONTACTS (PER 1,000 EMPLOYEES)<sup>a,b,c</sup>



## 2022 INVESTIGATION FEEDBACK SCORES (SATISFACTION SCORED ON A FIVE-POINT SCALE)<sup>d</sup>





#### **Gold Hermes Award Winner**

Lockheed Martin received a Gold Hermes Award in the educational category for our Integrity Minute 49-video series, "Dinosaurs Are Extinct," about respecting others. Hermes Awards recognize excellence for the concept, writing and design of traditional materials and programs and emerging technologies. In 2022, we also received a Bronze "Stevie" from American Business Awards for our Integrity Minute 51-video series, "Call Me by My Name," about diversity and inclusion.




#### **Ethics in Engineering Case Competition**

Lockheed Martin hosted our fifth annual Ethics in Engineering Case Competition virtually in 2022. Twenty-four colleges and universities competed by presenting solutions to a fictional scenario involving ethical, business and engineering dilemmas. This event helps students focus on the importance of integrity in the workplace as dilemmas arise in the fast-paced world of technology. This year's top teams included the U.S. Air Force Academy, the U.S. Coast Guard Academy, the University of Florida, the University of Nebraska-Lincoln, the U.S. Naval Academy and the U.S. Military Academy at West Point.



<sup>&</sup>lt;sup>a</sup> Ethics contact requests for an Ethics Officer to provide guidance or to investigate misconduct.





b Ethics quidance information, advice or resources to clarify policy and resolve workplace questions on a wide-range of ethics and compliance topics

<sup>&</sup>lt;sup>c</sup> Ethics case internal investigation into a good-faith allegation of misconduct.

<sup>&</sup>lt;sup>d</sup> Investigation feedback score perspectives of reporting party and subjects on the ethics investigative process.

# **Anti-Bribery and Corruption**

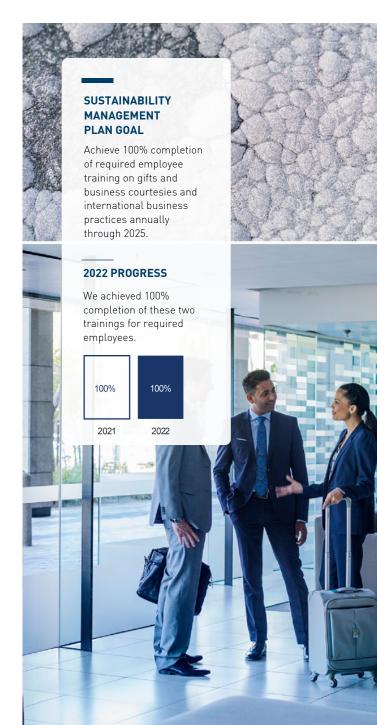
At Lockheed Martin, we have zero tolerance for bribery and corruption. We will walk away from business engagements associated with improper conduct and that would violate U.S. and other applicable anti-corruption laws. To learn more, visit our **website**.


#### **International Anti-Corruption**

At Lockheed Martin, thousands of employees are deployed on global assignments each year. When stationed away from their home country, the risk of being exposed to potential misconduct or potential corruption is higher. This is due, in part, to operating within different cultural contexts and local laws, and interacting with individuals who may conduct business differently or even illegally.

As such, Lockheed Martin has formulated a life cycle approach to provide training and resources to ensure deployed personnel know how to respond if confronted with an issue that could potentially be a violation of our zero tolerance anti-corruption policy. This approach includes training courses, partnering with Lockheed Martin's Global Emergency Operations Center to provide ongoing communications, utilizing our Traveler's Suitcase portal and frequent outreach to provide a steady stream of engagement while deployed.







# 2022 ESG Performance Index

Our ESG Performance Index contains relevant environmental, social and governance metrics to support the efforts highlighted throughout our sustainability performance report. Our reporting is prepared in accordance with key reporting frameworks, including selected Global Reporting Initiative (GRI) indicators and Sustainability Accounting Standards Board (SASB) standards.

Company Profile	33
Workplace Demographics	33
Benefits	37
Employee Training and Development	38
Data Security	38
Product Safety	39
Ethics and Anti-Corruption	39
Environment, Safety and Health Management	41
Energy	42
Emissions	43
Climate	45
Waste	45
Water	46
Health and Safety	47
Supply Chain	48
GRI Content Index	49

## 2022 ESG Performance Index

Please note that qualitative responses are only provided for the 2022 reporting year. Quantitative metrics that were collected for the first time, not applicable to certain years or do not have historic data available are indicated by dashes in the table. Data is rounded to the nearest whole number unless otherwise provided.

#### **Company Profile**

ESG Metrics	2022	2021	2020	2019	2018	GRI Indicator*	SASB Standard		
ECONOMIC PERFORMANCE									
Direct Economic Value Generated and Distributed (EVG&D)	2022 Annual Report/Form 10-K	-	-	-	-	201-1	-		
Production by Reportable Segment	Aircraft (Fixed and Rotary Winged) represent the largest market segment by sales in Lockheed Martin's product portfolio. Publicly, the number of annual and quarterly deliveries are provided as part of our Quarterly Earnings Release documentation.	-	-	-	-	-	RT-AE-000. A		
LABOR PRACTICES									
Number of Work Stoppages <sup>(1)</sup>	0	0	0	0	0	-	TC-ES-310a.1		
Total Days Idle	0	0	0	0	0	-	TC-ES-310a.1		
POLITICAL CONTRIBUTIONS									
Political Contributions (\$USD)	Political Disclosures					415-1	-		

#### 2022 Footnote:

## Workplace Demographics (1)

ESG Metrics	2022	2021	2020	2019	2018	GRI Indicator*	SASB Standard
Total Employees <sup>(2)</sup>	116,000	114,000	114,000	110,000	105,000	2-7, 2-8 (2021) 405-1	RT-AE-000.B
Total Engineers, Scientists and IT Professionals <sup>(2)</sup>	61,000	59,000	60,000	-	-	2-7, 2-8 (2021) 405-1	RT-AE-000.B
Total New Hires <sup>(3)</sup>	14,621	10,317	11,406	15,941	14,145	401-1	-

<sup>[1]</sup> Represents the number of work stoppages involving 1,000 or more workers lasting one full shift or longer.

<sup>[1]</sup> All data as of December 31, 2022, except for Board of Directors metrics which are as of January 1, 2023.

<sup>[2]</sup> Excludes casual workers and employees of certain subsidiaries and joint ventures. Data is rounded to nearest thousand.

<sup>[3]</sup> There were an additional 2,456 intern hires. These are not considered "new hires" because they return to school and do not remain logged in our internal employee tracking system.

<sup>\*</sup> All indicators are from GRI 2016 unless noted otherwise in parentheses.

## Workplace Demographics<sup>(1)</sup>

ESG Metrics	2022	2021	2020	2019	2018	GRI Indicator*	SASB Standard
New Hire Percentage of Workforce <sup>(4)</sup>	13%	9%	10%	14%	14%	401-1	-
% Employees Covered by Collective Bargaining Agreements <sup>(5)</sup>	20%	20%	20%	20%	21%	2-7, 2-8 (2021) 2-30 (2021)	-
ALL EMPLOYEES							
Women <sup>(6)</sup>	23.3%	23.2%	23.2%	23.0%	22.6%	2-7, 2-8 (2021) 405-1	RT-AE-000.B
Men <sup>(6)</sup>	76.7%	76.8%	76.8%	77.0%	77.4%	2-7, 2-8 (2021) 405-1	RT-AE-000.B
People of Color <sup>(7), (8)</sup>	30.4%	29.2%	28.4%	27.6%	26.0%	2-7, 2-8 (2021) 405-1	RT-AE-000.B
Veterans <sup>(7)</sup>	21.2%	21.2%	21.6%	22.1%	22.5%	2-7, 2-8 (2021) 405-1	RT-AE-000.B
Persons with Disabilities <sup>(7), (8)</sup>	10.8%	9.8%	8.6%	-	-	2-7, 2-8 (2021) 405-1	RT-AE-000.B
EXECUTIVES							
Women <sup>(9)</sup>	24.7%	23.4%	22.2%	21.8%	20.0%	2-7, 2-8 (2021) 405-1	RT-AE-000.B
Men <sup>(9)</sup>	75.3%	76.6%	77.8%	78.2%	80.0%	2-7, 2-8 (2021) 405-1	RT-AE-000.B
People of Color <sup>(10)</sup>	16.0%	14.9%	13.9%	13.0%	11.7%	2-7, 2-8 (2021) 405-1	RT-AE-000.B
Veterans <sup>(10)</sup>	20.6%	20.4%	20.6%	20.7%	20.9%	2-7, 2-8 (2021) 405-1	RT-AE-000.B
Persons with Disabilities <sup>(10)</sup>	11.1%	11.0%	9.1%	-	-	2-7, 2-8 (2021) 405-1	RT-AE-000.B

All data as of December 31, 2022, except for Board of Directors metrics which are as of January 1,2023.

<sup>&</sup>lt;sup>[4]</sup> Calculated as total new hires divided by total employees.

Excludes casual workers and employees of certain subsidiaries and joint ventures.

lál Based on employees who self-identify. Excludes casual workers, interns, co-ops and employees of certain subsidiaries and joint ventures.

Based on employees who self-identify. Includes only U.S. employees and expatriates. Excludes casual workers, interns, co-ops and employees of certain subsidiaries and joint ventures.

As defined by the U.S. Equal Employment Opportunity Commission.

<sup>[9]</sup> Based on employees who self-identify. Excludes casual workers, interns, co-ops and employees of certain subsidiaries and joint ventures. Executive is defined as director-level (one level below vice president) or higher.

<sup>[10]</sup> Based on employees who self-identify. Includes only U.S. employees and expatriates. Excludes casual workers, interns, co-ops and employees of certain subsidiaries and joint ventures. As defined by the U.S. Equal Employment Opportunity Commission. Executive is defined as director-level (one level below vice president) or higher.

<sup>\*</sup> All indicators are from GRI 2016 unless noted otherwise in parentheses.

About This Report

## Workplace Demographics<sup>(1)</sup>

ESG Metrics	2022	2021	2020	2019	2018	GRI Indicator*	SASB Standard
BOARD OF DIRECTORS							
Women	30.8%	31%	27%	36%	25%	2-7, 2-8 (2021) 405-1	RT-AE-000.B
Men	69.2%	69%	73%	64%	75%	2-7, 2-8 (2021) 405-1	RT-AE-000.B
People of Color	7.7%	8%	9%	9%	8%	2-7, 2-8 (2021) 405-1	RT-AE-000.B
Veterans	38.5%	38%	46%	46%	42%	2-7, 2-8 (2021) 405-1	RT-AE-000.B
GEOGRAPHIC LOCATION							
Australia <sup>[11]</sup>	1,190	1,200+	1,000+	900+	800+	2-7, 2-8 (2021) 405-1	RT-AE-000.B
Canada <sup>(11)</sup>	1,308	1,200+	1,100+	1,000+	900+	2-7, 2-8 (2021) 405-1	RT-AE-000.B
New Zealand <sup>[11]</sup>	293	250+	300+	200+	200+	2-7, 2-8 (2021) 405-1	RT-AE-000.B
Poland <sup>(11)</sup>	1,521	1,600+	1,600+	1,600+	1,600+	2-7, 2-8 (2021) 405-1	RT-AE-000.B
United Kingdom <sup>(11)</sup>	1,679	1,600+	1,800+	1,800+	1,700+	2-7, 2-8 (2021) 405-1	RT-AE-000.B
United States <sup>(12)</sup>	110,194	107,000+	107,800+	104,000+	98,200+	2-7, 2-8 (2021) 405-1	RT-AE-000.B
GENERATION	·	,	•	•		•	
Traditionalist <sup>(13)</sup>	0.1%	0.2%	<0.1%	0.3%	0.3%	2-7, 2-8 (2021) 405-1	RT-AE-000.B
Baby Boomer <sup>[13]</sup>	21.1%	24%	27%	31%	35%	2-7, 2-8 (2021) 405-1	RT-AE-000.B

- Traditionalist: Birth year from 1928 to 1945
- Baby Boomer: Birth year from 1946 to 1964 inclusive
- Generation X: Birth year from 1965 to 1980 inclusive
- Millennial: Birth year from 1981 to 1996 inclusive
- Generation Z: Birth year from 1997 to present
- All indicators are from GRI 2016 unless noted otherwise in parentheses.

All data as of December 31, 2022, except for Board of Directors metrics which are as of January 1, 2023.

Local country nationals

Does not include contract workers, interns or employees of certain subsidiaries or joint ventures; This includes U.S. expats who are working overseas.

Includes U.S. employees, local country nationals and expatriates. Excludes casual workers, interns, co-ops and employees of certain subsidiaries and joint ventures. The generational structure used by Lockheed Martin in 2022, based on U.S. government and Pew Research Center definitions, is as follows:

## Workplace Demographics<sup>(1)</sup>

ESG Metrics	2022	2021	2020	2019	2018	GRI Indicator*	SASB Standard
GENERATION							
Generation X <sup>(13)</sup>	31.0%	32%	31%	23%	23%	2-7, 2-8 (2021) 405-1	RT-AE-000.B
Millennials <sup>[13]</sup>	39.8%	39%	38%	36%	32%	2-7, 2-8 (2021) 405-1	RT-AE-000.B
Generation Z <sup>[13]</sup>	8.0%	5%	3%	2%	0.4%	2-7, 2-8 (2021) 405-1	RT-AE-000.B
EDUCATION LEVEL							
High School/None Indicated	29.7%	30%	30%	29%	30%	2-7, 2-8 (2021) 405-1	RT-AE-000.B
Associate's/Some College	6.6%	7%	7%	7%	7%	2-7, 2-8 (2021) 405-1	RT-AE-000.B
Bachelor's	38.5%	38%	38%	39%	38%	2-7, 2-8 (2021) 405-1	RT-AE-000.B
Graduate/PhD	25.2%	25%	25%	25%	25%	2-7, 2-8 (2021) 405-1	RT-AE-000.B
EMPLOYEE TURNOVER							
Total Turnover <sup>(14)</sup>	12,135	11,435	8,400	9,600	10,000	401-1	-
Voluntary Turnover <sup>(15)</sup>	7,375	6,185	4,040	4,871	4,784	401-1	-
Voluntary Turnover <sup>(15)</sup>	6%	5%	4%	4%	5%	401-1	-
Involuntary Turnover <sup>(16)</sup>	4,760	5,250	4,400	4,800	5,300	401-1	-
Involuntary Turnover <sup>(16)</sup>	4%	5%	4%	5%	5%	401-1	-

- Traditionalist: Birth year from 1928 to 1945
- Baby Boomer: Birth year from 1946 to 1964 inclusive
- Gen X: Birth year from 1965 to 1980 inclusive
- Millennial: Birth year from 1981 to 1996 inclusive
- Gen Z: Birth year from 1997 to present

All data as of December 31, 2022, except for Board of Directors metrics which are as of January 1,2023.

<sup>[13]</sup> Includes U.S. employees, local country nationals and expatriates. Excludes casual workers, interns, co-ops and employees of certain subsidiaries and joint ventures. The generational structure used by Lockheed Martin in 2022, based on U.S. government and Pew Research Center definitions, is as follows:

<sup>[14]</sup> All terminations. Uses a rolling 12-month attrition. Attrition calculated as terminations during the year divided by monthly average employee population.

Voluntary terminations. Uses a rolling 12-month attrition. Attrition calculated as terminations during the year divided by monthly average employee population.

<sup>1161</sup> All terminations other than voluntary. Uses a rolling 12-month attrition. Attrition calculated as terminations during the year divided by monthly average employee population.

<sup>\*</sup> All indicators are from GRI 2016 unless noted otherwise in parentheses.

### **Benefits**

ESG Metrics	2022	2021	2020	2019	2018	GRI Indicator*	SASB Standard
PARENTAL LEAVE							
Total Employees Entitled to Parental Leave	92,534	89,675	90,282	104,656	81,369	401-3	-
Female Employees Entitled to Parental Leave	23,159	22,467	22,458	24,124	19,724	401-3	-
Male Employees Entitled to Parental Leave	69,375	67,208	67,824	80,532	61,645	401-3	-
Total Employees Who Took Parental Leave	4,332	2,336	2,842	1,758	1,280	401-3	-
Female Employees Who Took Parental Leave	738	536	629	445	472	401-3	-
Male Employees Who Took Parental Leave	3,594	1,800	2,213	1,313	808	401-3	-
Total Employees Who Returned to Work After Parental Leave	4,325	2,328	2,833	1,747	1,273	401-3	-
Female Employees Who Returned to Work After Parental Leave	733	532	623	442	465	401-3	-
Male Employees Who Returned to Work After Parental Leave	3,592	1,796	2,210	1,305	808	401-3	-
Total Employees Who Were Still Employed 12 months After Taking Parental Leave <sup>(1)</sup>	<u>-</u>	2,045	2,618	1,627	1,189	401-3	-
Female Employees Who Were Still Employed 12 months After Taking Parental Leave <sup>(1)</sup>	-	478	578	407	430	401-3	-
Male Employees Who Were Still Employed 12 months After Taking Parental Leave <sup>(1)</sup>	<u>-</u>	1,567	2,040	1,220	759	401-3	-
Retention Rate of Total Employees Who Returned to Work After Parental Leave <sup>(1)</sup>	-	88%	92%	93%	93%	401-3	-
Retention Rate of Female Employees Who Returned to Work After Parental Leave <sup>(1)</sup>	-	89%	93%	91%	91%	401-3	-
Retention Rate of Male Employees Who Returned to Work After Parental Leave <sup>(1)</sup>	-	87%	92%	93%	94%	401-3	-

Retention data for 2022 will be available starting January 1, 2024.

All indicators are from GRI 2016 unless noted otherwise in parentheses.

#### **Benefits**

ESG Metrics	2022	2021	2020	2019	2018	GRI Indicator*	SASB Standard
Global Minimum Weeks Paid Parental Leave <sup>[2]</sup>	4	4	4	4	1	401-3	-

2022 Footnotes:

### **Employee Training and Development**

ESG Metrics	2022	2021	2020	2019	2018	GRI Indicator*	SASB Standard
Employees Receiving Regular Performance Reviews	100%	100%	100%	100%	100%	404-3	-
Average Hours of Training Per Employee	27.3	26.0	25.2	29.3	28.6	404-1	-
Hours Per Employee Devoted to Training on Human Rights Policies or Procedures	0.4	0.4	0.4	0.4	0.4	412-2	-
Percentage of Employees Trained in Human Rights Policies or Procedures	100%	100%	100%	100%	100%	-	-

### **Data Security**

ESG Metrics	2022	2021	2020	2019	2018	GRI Indicator*	SASB Standard
Description of Approach to Identifying and Addressing Data Security Risks in (1) Company Operations and (2) Products	<u>Cyber Kill Chain</u> 2023 Proxy Statement	-	-	-	-	-	RT-AE-230a.2
Substantiated Complaints Concerning Breaches of Customer Privacy and Losses of Customer Data	We regularly report metrics and engage our Board of Directors to discuss cyber security risk and associated actions plans. For security reasons, we do not publicly disclose performance on these measures.	-	-	-	-	418-1	-
(1) Number of Data Breaches, (2) Percentage Involving Confidential Information	Lockheed Martin does not disclose this information.	-	-	-	-	-	RT-AE-230a.1

<sup>\*</sup> All indicators are from GRI 2016 unless noted otherwise in parentheses.

Lockheed Martin provides up to 4 weeks of Paid Parental Leave (PPL). Mothers also take 6–8 weeks of Short-Term Disability Leave for pregnancy before PPL (10–12 weeks total for Maternity Leave). Employees/fathers may also take 4 weeks of PPL to bond with the new child and 2 weeks of Family Care Leave to care for the mother (6 weeks total). This does not include represented employees whose benefits are governed by applicable collective bargaining agreements. We comply with all relevant laws where applicable.

### **Product Safety**

ESG Metrics	2022	2021	2020	2019	2018	GRI Indicator*	SASB Standard
Number of Recalls Issued, Total Units Recalled	Lockheed Martin does not disclose this information.	-	-	-	-	-	RT-AE-250a.1
Number of Airworthiness Directives Received, Total Units Affected <sup>(1)</sup>	Docket No. FAA-2021-0689, 89 units (U.S.), AD 2022-02-01 Docket No. FAA-2021-1002, 22 units (U.S.), AD 2022-03-09 Docket No. FAA-2022-0146, 82 units (U.S.), AD 2022-11-04 Docket No. FAA-2020-1120, 2,911 units (U.S.), AD 2022-05-10 <sup>2</sup>	-	-	-	-	-	RT-AE-250a.3
Total Amount of Monetary Losses as a Result of Legal Proceedings Associated with Product Safety (\$USD)	Lockheed Martin does not disclose this information.	-	-	-	-	-	RT-AE-250a.4
Percentage of Significant Product and Service Categories for Which Health and Safety Impacts are Assessed for Improvement.	All of our end-deliverable products and services are assessed by our system safety group for continuous improvement in health and safety performance. The system safety group also supports the environmental, health and safety function for matters related to facilities and production, as required.	-	-	-	-	416-1	-

#### 2022 Footnotes:

### **Ethics and Anti-Corruption**

ESG Metrics	2022	2021	2020	2019	2018	GRI Indicator*	SASB Standard
Description of Policies and Practices	Code of Ethics and Business Conduct	-	-	-	-	-	RT-EE-510a.1
for Prevention of: (1) Corruption and	Supplier Code of Conduct						
Bribery and (2) Anti-Competitive	CPS-730: Compliance with Anti-Corruption Laws						
Behavior	CPS-008: Gifts, Hospitality, Other Business Courtesies,						
	and Sponsorships						
	Other Policies Related to Anti-Corruption						
Discussion of Processes to Manage	Code of Ethics and Business Conduct	-	-	-	-	-	RT-AE-510a.3
Business Ethics Risks Throughout the	Supplier Code of Conduct						
Value Chain	Ethics Website						
Total Amount of Monetary Losses as a	Lockheed Martin considers this information to be	-	-	-	-	-	RT-AE-510a.1
Result of Legal Proceedings	confidential.						
Associated with Incidents of							
Corruption, Bribery, and/or Illicit							
International Trade							

<sup>\*</sup> All indicators are from GRI 2016 unless noted otherwise in parentheses.

As publicly available on the Federal Aviation Administration Airworthiness Directives website.

This Airworthiness Directive is for various model helicopters with certain part-numbered Goodrich externally-mounted hoist assemblies installed. The total number of units impacted includes aircraft from numerous manufacturers. This directive impacts Sikorsky Aircraft Corporation, Models S-61A, S-61L, S-61N, S-76B, S-76D, and S-92A. The total number of Sikorsky Aircraft Corporation impacted is undetermined.

### **Ethics and Anti-Corruption**

ESG Metrics	2022	2021	2020	2019	2018	GRI Indicator*	SASB Standard
OPERATIONS ASSESSED FOR RISK							
Business Units Analyzed for Risks Related to Corruption	5	5	5	5	5	205-1	-
Business Units Analyzed for Risks Related to Corruption	100%	100%	100%	100%	100%	205-1	-
Revenue from Countries Ranked in the "E" or "F" Band of Transparency International's Government Defense Anti-Corruption Index (\$USD Mil)	Lockheed Martin considers this information to be confidential.	-	-	-	-	205-1	RT-AE-510a.2
COMMUNICATION AND TRAINING							
Total Percentage of Employees to Whom the Organization's Anti- Corruption Policies and Procedures Have Been Communicated to <sup>(1)</sup>	100%	100%	100%	100%	100%	205-2	-
Total Percentage of Governance Body Members to Whom the Organization's Anti-Corruption Policies and Procedures Have Been Communicated to <sup>(2)</sup>	100%	100%	100%	100%	100%	205-2	-
Total Percentage of Business Partners to Whom the Organization's Anti- Corruption Policies and Procedures Have Been Communicated to <sup>(3)</sup>	100%	100%	100%	100%	100%	205-2	-
Total Percentage of Employees Who Have Received Training on Anti- Corruption <sup>(1)</sup>	100%	100%	100%	100%	100%	205-2	-
Total Percentage of Governance Body Members Who Have Received Training on Anti-Corruption <sup>(2)</sup>	100%	100%	100%	100%	100%	205-2	-
Total Percentage of Business Partners Who Have Received Training on Anti- Corruption <sup>(3)</sup>	100%	100%	100%	100%	100%	205-2	-

<sup>[1]</sup> Employees receive anti-corruption policies and training through a combination of Code of Ethics and Business Conduct training, ethics awareness training and two business conduct compliance training modules (International Business Practices and/or Gifts and Business Courtesies), in addition to an annual CEO Anti-Corruption Day letter.

<sup>[2]</sup> The Board of Directors complete annual mandatory ethics awareness training and also reviews the Code of Ethics and Business Conduct every three years; both exercises train and communicate on anti-corruption topics.

International business development consultants, agents, representatives and offset brokers are grouped as "consultants." All consultants receive annual ethics and compliance training, with a focus on anti-corruption.

<sup>\*</sup> All indicators are from GRI 2016 unless noted otherwise in parentheses.

### **Ethics and Anti-Corruption**

ESG Metrics	2022	2021	2020	2019	2018	GRI Indicator*	SASB Standard
INCIDENTS							
Confirmed Incidents of Corruption	0	0	0	0	0	205-3	-
Confirmed Incidents in Which Employees Were Dismissed or Disciplined for Corruption	0	0	0	0	0	205-3	-
Confirmed Incidents When Contracts with Business Partners Were Not Renewed Due to Violations Related to Corruption	0	0	0	0	0	205-3	-
DISCRIMINATION							
Incidents of discrimination	304 <sup>(4)</sup>	234 <sup>(5)</sup>	286 <sup>[6]</sup>	324 <sup>[7]</sup>	277 <sup>(8)</sup>	406-1	-

#### 2022 Footnotes:

### **Environment, Safety and Health Management**

ESG Metrics	2022	2021	2020	2019	2018	GRI Indicator*	SASB Standard
Description of the Safety and Health Management System	2022 Sustainability Performance Report: Workplace Safety	-	-	-	-	403-1(2018)	-
	<b>Environment, Safety and Health Website</b>						
IS014001 <sup>(1)</sup>		•	•				
Total Number of Sites Certified	45	40	41	-	-	-	-
Percentage of Sites Certified	13%	11%	-	-	-	-	=
ISO45001 <sup>(1)</sup>							
Total Number of Sites Certified	32	25	26	-	-	403-1(2018)	-
Percentage of Sites Certified	9%	7%	-	=	=	403-1(2018)	-
IS050001							
Total Number of Sites Certified	0	0	-	-	-	-	-
Percentage of Sites Certified	0%	0%	-	-	-	-	-

<sup>[4] 304</sup> internal EEO related complaints were investigated in the United States; disciplinary action was taken in 64.6% of the investigated EEO matters.

<sup>234</sup> internal EEO related complaints were investigated in the United States; disciplinary action was taken in 51.8% of the investigated EEO matters.

<sup>[6] 286</sup> internal EEO related complaints were investigated in the United States; disciplinary action was taken in 41% of the investigated EEO matters.

<sup>324</sup> internal EEO related complaints were investigated in the United States; disciplinary action was taken in 42% of the investigated EEO matters.

<sup>[8] 277</sup> internal EEO related complaints were investigated in the United States; disciplinary action was taken in 37.5% of the investigated EEO matters.

<sup>[1]</sup> Includes the certification of our central function. Site certifications may not include all buildings and programs at a site.

<sup>\*</sup> All indicators are from GRI 2016 unless noted otherwise in parentheses.

About This Report

# Energy<sup>(1)(2)</sup>

ESG Metrics	2022	2021	2020	2019	2018	GRI Indicator*	SASB Standard
Total Energy Consumption (MWh)	3,166,367	3,023,608	3,211,334	3,186,378	3,109,929	302-1	RT-AE-130a.1
Energy Intensity Ratio (MMBTU per \$M USD Revenue)	164	163	168	151	175	302-3	-
Energy Reduction per Occupant Compared to a 4-year Projected Growth Scenario (% MMBTU) <sup>(3)</sup>	7%	7%4	-	-	-	302-4	-
SCOPE 1 ENERGY CONSUMPTION							
Total (MWh)	1,640,012	1,616,288	1,619,686	1,608,834	1,517,576	302-1	RT-AE-130a.1
Diesel (MWh)	10,818	11,793	12,641	11,087	11,054	302-1	RT-AE-130a.1
Distillate Fuel Oil No. 2 (MWh)	7,693	5,132	1,287	4,461	23,571	302-1	RT-AE-130a.1
Gasoline (MWh)	16,044	23,922	15,774	16,080	16,721	302-1	RT-AE-130a.1
Jet Fuel (MWh)	200,935	182,640	185,197	230,365	219,845	302-1	RT-AE-130a.1
Natural Gas (MWh)	1,285,503	1,287,325	1,293,197	1,275,001	1,171,937	302-1	RT-AE-130a.1
Propane (MWh)	59,183	43,555	39,297	34,780	38,903	302-1	RT-AE-130a.1
Biomass (MWh)	59,837	61,921	72,293	37,060	35,545	302-1	RT-AE-130a.1
SCOPE 2 ENERGY CONSUMPTION <sup>[5]</sup>							
Total (MWh)	1,526,355	1,589,820	1,591,648	1,577,544	1,592,353	302-1	RT-AE-130a.1
Cooling (Chilled Water) (MWh)	25,622	25,911	27,197	24,252	26,590	302-1	RT-AE-130a.1
Electricity (MWh)	1,500,733	1,563,909	1,564,451	1,553,292	1,565,763	302-1	RT-AE-130a.1
Heating (MWh)	0	0	0	0	0	302-1	RT-AE-130a.1
Steam (MWh)	0	0	0	0	0	302-1	RT-AE-130a.1
RENEWABLE ELECTRICITY							
Total (MWh) <sup>63</sup>	424,311	442,272	-	-	-	302-1	RT-AE-130a.1
Percentage of Total Electricity Consumption <sup>(6)</sup>	29%	26%	-	-	-	302-1	RT-AE-130a.1
Sources and Percentage of Total Renewable Electricity <sup>(6)</sup>	Renewable energy certificates (mixed): 27% On-site (solar): 11% Power purchase agreements (solar): 26% Green Tariff (solar/wind): 16% Hydro: 20%	-	-	-	-	302-1	RT-AE-130a.1

In 2022, we enhanced our methodology and data collection practices for environmental data including scope 1 and 2 emissions, energy, waste and water to improve data quality. We applied this new methodology to our 2020 and 2021 data in order to ensure the most accurate baseline for our updated carbon goal and have restated impacted metrics.

Data is shown for our Go Green year, which runs November-October (e.g., November 2021 - October 2022).

In 2022, we adjusted our goals to account for the significant variation in occupancy driven by COVID-19-related operational changes. Energy per occupant performance is compared to a 4-year projected growth scenario instead of a historical baseline.

<sup>&</sup>lt;sup>(4)</sup> 2021 energy reduction reported against a 2016 baseline in line with previous energy reduction goal.

Scope 2 energy consumption includes energy from renewable sources.

<sup>[6]</sup> Including solar, wind, geothermal, biofuels and hydropower from a combination of on-site generation, power purchase agreement contracts, renewable energy certificate procurement and green tariffs.

All indicators are from GRI 2016 unless noted otherwise in parentheses.

# Energy<sup>(1)(2)</sup>

ESG Metrics	2022	2021	2020	2019	2018	GRI Indicator*	SASB Standard			
RENEWABLE ELECTRICITY										
Total (excluding hydropower) (MWh) <sup>(7)</sup>	340,558	362,576	382,164	321,941	307,378	302-1	RT-AE-130a.1			
Percentage of Total Electricity	23%	21%	-	-	-	302-1	RT-AE-130a.1			
Consumption (excluding hydropower) <sup>[7]</sup>										
Sources and Percentage of Total Renewable Electricity (excluding hydropower) <sup>(7)</sup>	Renewable energy certificates (mixed): 34% On-site (solar):13% Power purchase agreements (solar): 32% Green Tariff (solar/wind/biofuels): 21%	-	-	-	-	302-1	RT-AE-130a.1			
ENERGY SOLD										
Total (MWh) <sup>(8)</sup>	0	0	0	0	0	302-1	-			
Cooling (MWh) <sup>(8)</sup>	0	0	0	0	0	302-1	-			
Electricity (MWh) <sup>(8)</sup>	0	0	0	0	0	302-1	-			
Heating (MWh) <sup>(8)</sup>	0	0	0	0	0	302-1	=			
Steam (MWh) <sup>(8)</sup>	0	0	0	0	0	302-1	=			

#### 2022 Footnotes:

### Emissions<sup>(1)(2)</sup>

ESG Metrics	2022	2021	2020	2019	2018	GRI Indicator*	SASB Standard
Net GHG Emissions (Scope 1 + Scope 2	678,622	707,474	786,501	771,435	819,548	305-1	-
Market-Based) (MT CO <sub>2</sub> e) <sup>(3)</sup>						305-2	
GHG Emissions Reduction vs. 2015	29%	24%	-	-	-	305-5	-
Baseline (Scope 1 and Scope 2) <sup>(4)</sup>							
GHG Emissions Intensity Ratio	0.000013	0.000013	0.000014	0.000016	0.000018	305-4	-
(Scope 1 and 2) (MT CO <sub>2</sub> e per							
\$USD Revenue)							

III 2022, we enhanced our methodology and data collection practices for environmental data including scope 1 and 2 emissions, energy, waste and water to improve data quality. We applied this new methodology to our 2020 and 2021 data in order to ensure the most accurate baseline for our updated carbon goal and have restated impacted metrics.

<sup>[7]</sup> Including solar, wind, geothermal and biofuels from a combination of on-site generation, power purchase agreement contracts, renewable energy certificate procurement and applicable green tariffs.

Lockheed Martin defines energy sold as energy production greater than energy consumption in a given Go Green year at a given site. This does not count net metering or similar programs.

In 2022, we enhanced our methodology and data collection practices for environmental data including scope 1 and 2 emissions, energy, waste and water to improve data quality. We applied this new methodology to our 2020 and 2021 data in order to ensure the most accurate baseline for our updated carbon goal and have restated impacted metrics.

Data is shown for our Go Green year, which runs November-October (e.g., November 2021 - October 2022).

This metric measures or estimates data for 94% of eligible owned and leased building area. Excluded from the metric are non-operational sites (under initial construction) or sites for which we do not have operational control (such as government-operated or full-service leased facilities). The remaining 6% represents small and international sites with limited data availability. The reported Scope 1 and 2 combined emissions are estimates and were calculated using the Greenhouse Gas (GHG) Protocol's market-based methodology for Scope 2, which reflects emissions net of unbundled renewable energy certificates, off-site power purchase agreements and on-site renewable energy generation.

<sup>2022</sup> is our second year reporting against a 2015 baseline.

<sup>\*</sup> All indicators are from GRI 2016 unless noted otherwise in parentheses.

### Emissions<sup>(1)(2)</sup>

ESG Metrics	2022	2021	2020	2019	2018	GRI Indicator*	SASB Standard
Science Based Target Content Based Score <sup>(4)</sup>	0.629	0.521	0.641	0.617	0.698	-	-
Biogenic CO2 Emissions (MT CO <sub>2</sub> e)	19,151	19,818	23,138	12,020	11,414	305-1	-
SCOPE 1 EMISSIONS							
Gross Direct GHG Emissions (MT CO <sub>2</sub> e)	317,143	311,088	308,495	305,362	291,782	305-1	-
SCOPE 2 EMISSIONS <sup>(5)</sup>							
Gross Location-based Indirect GHG Emissions (MT CO <sub>2</sub> e)	508,459	558,842	605,082	662,659	673,108	305-2	-
Gross market-based Indirect GHG Emissions (MT CO <sub>2</sub> e)	361,479	396,387	478,006	466,073	527,766	305-2	-
SCOPE 3 EMISSIONS [6](7)							
Total (MT CO <sub>2</sub> e)	28,431,587	29,265,474	26,577,652	30,496,636	30,893,528	305-3	-
Purchased Goods and Services (MT CO <sub>2</sub> e)	4,387,643	5,284,180	5,341,218	6,070,890	10,309,550	305-3	-
Capital Goods (MT CO <sub>2</sub> e)	600,322	727,142	900,407	1,040,055	804,621	305-3	-
Fuel and Energy Related Activities (not included in Scope 1 and 2) (MT	67,871	68,745	69,393	68,357	90,000	305-3	-
Business Travel (MT CO₂e)	99,237	54,035	64,810	169,693	170,000	305-3	=
Employee Commuting (MT CO <sub>2</sub> e)	78,323	80,506	79,595	86,535	210,000	305-3	=
Waste Generated in Operations (MT CO <sub>2</sub> e)	6,938	6,580	6,566	6,897	11,000	305-3	-
Use of Sold Products (MT CO <sub>2</sub> e)	23,191,253	23,044,286	20,115,663	23,054,209	19,298,357	305-3	RT-AE-410a.2

In 2022, we enhanced our methodology and data collection practices for environmental data including scope 1 and 2 emissions, energy, waste and water to improve data quality. We applied this new methodology to our 2020 and 2021 data in order to ensure the most accurate baseline for our updated carbon goal and have restated impacted metrics.

Data is shown for our Go Green year, which runs November-October (e.g., November 2021 - October 2022), with the exception of the Use of Sold Products category which is reported for each calendar year.

Annual context based score. The ratio of the actual emissions to allocated emissions, based on a company's contribution (gross profits) to estimated global gross domestic product, to meet a 1.5 degree Celsius pathway. Context based scoring is based on a score of <1 indicating alignment with a 1.5 degree Celsius pathway.

<sup>&</sup>lt;sup>(5)</sup> Calculated in accordance with the GHG Protocol.

<sup>[6]</sup> Scope 3 emissions are estimates. See our <u>website</u> for a description of each Scope 3 category methodology.

<sup>171</sup> In 2022, we updated our Scope 3 emissions methodologies for all categories. We applied these updated methodologies to historic data for 2019-2021. Data necessary to apply the new methodologies was not available for 2018.

<sup>\*</sup> All indicators are from GRI 2016 unless noted otherwise in parentheses.

#### Climate

ESG Metrics	2022	2021	2020	2019	2018	GRI Indicator*	SASB Standard
Risks and Opportunities Posed by	TCFD-Aligned Climate-Related Risks and Opportunities	-	-	-	-	201-2	-
Climate Change	Report						
	2022 CDP Climate Change Disclosure						
	2022 Annual Report/Form 10-K: Risk Factors						

# Waste<sup>(1)(2)</sup>

ESG Metrics	2022	2021	2020	2019	2018	GRI Indicator*	SASB Standard
Description of the Processes Used		2021	2020	2017	2010	306-2 (2020)	SASS Standard
to Collect and Monitor Waste-	Waste Management	-	-	-	-	300-2 (2020)	-
Related Data							
Description of Waste Reduction	Waste Management	_	_	_	_	306-2 (2020)	-
Actions	Trade Hallagellient					000 2 (2020)	
TOTAL WASTE							
Total Waste Generated (lbs.)	58,255,678	55,832,948	58,018,047	61,566,290	60,631,125	306-3 (2020)	-
Landfill (lbs.) <sup>(3)</sup>	17,087,047	16,078,795	15,247,761	17,710,190	15,901,551	306-5 (2020)	-
Recycled (lbs.)	30,090,983	28,005,012	29,153,717	31,566,392	26,561,628	306-4 (2020)	-
Incineration (with energy	4,125,079	4,098,804	-	-	-	306-5 (2020)	-
recovery) (lbs.)							
Incineration (without energy	3,339,905	3,323,258	-	-	-	306-5 (2020)	-
recovery) (lbs.)							
Other Disposal Method (lbs.)	3,612,664	4,327,079	-	-	-	306-5 (2020)	-
Percentage to Landfill	31%	31%	-	-	-	306-5 (2020)	-
Percentage Recycled	52%	50%	-	-	-	306-4 (2020)	-
HAZARDOUS WASTE <sup>(4)</sup>			'		'	<u>'</u>	
Total Hazardous Waste	5,221,041	6,323,483	5,512,094	5,322,000	3,014,000	306-3 (2020)	RT-AE-150a.1
Generated (lbs.)							
Landfill (lbs.)	888,216	885,390	-	-	-	306-5 (2020)	-
Recycled (lbs.)	617,301	620,288	454,225	506,000	520,000	306-4 (2020)	RT-AE-150a.1
Incineration (with energy	332,048	379,782	-	-	-	306-5 (2020)	-
recovery) (lbs.)							
Incineration (without energy	2,298,096	3,023,607	-	-	-	306-5 (2020)	-
recovery) (lbs.)							

In 2022, we enhanced our methodology and data collection practices for environmental data including scope 1 and 2 emissions, energy, waste and water to improve data quality. We applied this new methodology to our 2020 and 2021 data in order to ensure the most accurate baseline for our updated carbon goal and have restated impacted metrics.

Data is shown for our Go Green year, which runs November-October (e.g., November 2021 - October 2022).

<sup>[3]</sup> This metric does not include ash as by-product disposal of incineration which totaled 960,814 lbs in 2022.

Lockheed Martin policy requires that hazardous waste be disposed of at an approved facility in accordance with applicable regulations, rules and requirements.

<sup>\*</sup> All indicators are from GRI 2016 unless noted otherwise in parentheses.

### Waste<sup>(1)(2)</sup>

ESG Metrics	2022	2021	2020	2019	2018	GRI Indicator*	SASB Standard
HAZARDOUS WASTE <sup>(3)</sup>							
Other Disposal Method (lbs.)	1,085,380	1,414,416	-	-	-	306-5 (2020)	-
Percentage Total Hazardous Waste	17%	14%	=	=	=	306-5 (2020)	=
to Landfill							
Percentage Total Hazardous Waste	12%	10%	-	-	=	306-4 (2020)	RT-AE-150a.1
Recycled							
SPIILS SPIILS							
Number of Reportable Spills <sup>(4)</sup>	0	0	0	0	0	-	

#### 2022 Footnotes:

- In 2022, we enhanced our methodology and data collection practices for environmental data including scope 1 and 2 emissions, energy, waste and water to improve data quality. We applied this new methodology to our 2020 and 2021 data in order to ensure the most accurate baseline for our updated carbon goal and have restated impacted metrics.
- Data is shown for our Go Green year, which runs November-October (e.g., November 2021 October 2022).
- [3] Lockheed Martin policy requires that hazardous waste be disposed of at an approved facility in accordance with applicable regulations, rules and requirements.

**About This Report** 

[4] Number and aggregate quantity of reportable spills determined in accordance with The Comprehensive Environmental Response, Compensation, and Liability Act of 1980 (CERCLA) requirements.

### Water<sup>(1)(2)</sup>

ESG Metrics	2022	2021	2020	2019	2018	GRI Indicator*	SASB Standard
A Description of How the Organization Interacts with Water and Identifies Water-Related Impacts	<u>Water Management</u>	-	-	-	-	303-1 (2018)	-
An Explanation of the Process for Setting Any Water-Related Goals and Targets that Are Part of the Organization's Management Approach	<u>Water Management</u>	-	-	-	-	303-1 (2018)	-
Total Water Consumption (million gallons) <sup>[3]</sup>	1,316	1,234	1,322	1,360	1,230	303-5 (2018)	-
Percentage of Sites in Areas of high Water Stress <sup>(4)(5)</sup>	28%	-	-	-	-		
Total Water Consumption from Areas of High Water Stress (million gallons) <sup>[4][5]</sup>	504	-	-	-	-		

- In 2022, we enhanced our methodology and data collection practices for environmental data including scope 1 and 2 emissions, energy, waste and water to improve data quality. We applied this new methodology to our 2020 and 2021 data in order to ensure the most accurate baseline for our updated carbon goal and have restated impacted metrics.
- Data is shown for our Go Green year, which runs November-October (e.g. November 2021 October 2022).
- Water consumption is reported for 87% of our building square footage.
- Includes sites in extremely high and high risk 2030 water stress regions from the World Resource Institute Aqueduct Water Risk Atlas using 2015 data based on building square footage.
- [5] Includes 8 Sites: Palmdale, CA; Santa Barbara, CA; Waterton, CO; Deer Creek, CO; Colorado Springs, CO; Orlando, FL; Fort Worth, TX; and Grand Prairie, TX.
- \* All indicators are from GRI 2016 unless noted otherwise in parentheses.

### **Health and Safety**

ESG Metrics 2022		2021	2020	2019	2018	GRI Indicator*	SASB Standard
A Description of the Processes Used to Identify Work-Related Hazards and Assess Risks	Individual business elements establish, implement and maintain processes for hazard identification and, where needed, associate controls that are ongoing, preventive and applicable to the size, scale and scope of the site, activity or operation.	<u>-</u>	-	-	-	403-2 (2018)	-
A Description of the Process to Investigate Work-Related Incidents and Determine Corrective Actions	Investigate Work-Related Incidents ESH Management Systems, ESH-04 Reporting of Incidents				-	403-2 (2018)	-
A Description of Any Occupational Health and Safety Training Provided to Workers  Professional development training for environment, saf and health professionals is sponsored at the corporat level. A corporate contract is in place for individual we playable compliance training that is tracked via our enterprise-wide training system. Business area specif training is developed at the business area or site level a tracked via our enterprise-wide training system.		-	-	-	-	403-5 (2018)	-
A Description of Any Worker Safety and Health Committees that Exist			-	-	-	403-4 (2018)	-
Near Miss Frequency Rate (NMFR)  Lockheed Martin does not track near miss frequency rate at this time.		-	-	-	-	403-9 (2018)	RT-IG-320a.1
Total Recordable Incident Rate (TRIR) <sup>(1)</sup>	1.09	1.02	0.9	1.03	1.11	403-9 (2018)	RT-IG-320a.1
Fatality Rate <sup>(1)</sup>	0	0	0	0	0	403-9 (2018)	RT-IG-320a.1
Day Away Case Rate <sup>(1)</sup>	0.37	0.3	0.23	0.18	0.16	403-9 (2018)	RT-IG-320a.1

Safety metrics disclosed are for U.S. employees only.

<sup>\*</sup> All indicators are from GRI 2016 unless noted otherwise in parentheses.

#### **Supply Chain**

ESG Metrics	2022		2020	2019	2018	GRI Indicator*	SASB Standard
Description of the Management of Risks Associated with the Use of Critical Materials	2022 Annual Report/Form 10-K: Raw Materials, Suppliers and Seasonality		-	-	-	-	RT-AE-440a.1
Percentage of the Procurement Budget Used for Significant Locations of Operation Spent on Suppliers Local to that Operation <sup>(1)</sup>	25%		22%	20%	21%	204-1	-
COUNTERFEIT PARTS							
Number of Counterfeit Parts Detected, Percentage Avoided	,		-	-	-	-	RT-AE-250a.2
ENVIRONMENTAL IMPACT							
Percentage of New Suppliers that Were Screened Using Environmental Criteria. (2)	100%	100%	-	-	-	308-1	-
SOCIAL IMPACT							
Percentage of New Suppliers that Were Screened Using Social Criteria. [3]			-	-	-	414-1	-
Suppliers Assessed for Social Impacts <sup>(4)</sup>	13,383	13,700	17,200	15,800	15,704	414-2	-
Number of Suppliers Identified as Having Significant Actual and Potential Negative Social Impacts <sup>[5]</sup>		32	31	15	18	414-2	-

Lockheed Martin defines "local" as domestic small business relative to locations of operations; 93% of all small business spend is domestic. "Significant locations of operation" is defined as the locations of operations identified by procurement spend; 51 domestic Lockheed Martin locations identified. Starting in 2019, we began reporting both direct and indirect spend, while prior to 2019, we reported using an allocated portion of indirect spend per Federal Acquisition Regulations. Historically, we have reported both direct procurement and 100% of indirect procurement.

<sup>[2]</sup> Represents the percentage of new suppliers asked about their environmental practices. Includes all U.S. suppliers and select global suppliers.

<sup>[3]</sup> Represents the percentage of new suppliers asked about their socio-economic practices. Includes all U.S. suppliers and select global suppliers.

<sup>[4]</sup> This includes the number of suppliers assessed for human trafficking using the State Department tier assignments.

The U.S. Department of State, Office to Monitor and Combat Trafficking in Persons conducts an annual country analysis on human trafficking and publishes the U.S. Department of State Trafficking in Persons annual report.

The reported number represents suppliers based in countries classified in the report as Tier 2 Watch and Tier 3 countries and are not specific concerns regarding the individual suppliers. In 2022, the downgrade of Bulgaria and Kuwait accounts for tier-driven changes of our supply chain risk profile.

<sup>\*</sup> All indicators are from GRI 2016 unless noted otherwise in parentheses.

# **GRI Content Index**

Statement of use	Lockheed Martin has reported the information cited in this GRI content index for the period January 1, 2022, through December 31, 2022, with reference to the GRI Standards.
GRI 1 used	GRI 1: Foundation 2021

ESG Metrics	Location
GRI 2: GENERAL DISCLOSURE 2021	
2-1 Organizational details	About Lockheed Martin 2022 Annual Report/Form 10-K 2022 Annual Report/Form 10-K: Available Information 2022 Annual Report/Form 10-K: Properties
2-2 Entities included in the organization's sustainability reporting	2022 Annual Report/Form 10-K
2-3 Reporting period, frequency and contact point	2022 Sustainability Performance Report: About This Report
	In 2022, we enhanced our methodology and data collection practices for environmental data including scope 1 and 2 emissions, energy, waste and water to improve data quality. We applied this new methodology to our 2020 and 2021 data in order to ensure the most accurate baseline for our updated carbon goal and have restated impacted metrics.
2-4 Restatements of information	In 2022, we updated our 2021-2018 Scope 1 energy totals to include biomass to align with best practice. Biomass has always been included in our reported emissions totals
	In 2022, we updated our scope 3 emissions methodologies for all categories. We applied these updated methodologies to historic data for 2019-2021. Data necessary to apply the new methodologies was not available for 2018.
2-5 External assurance	2022 Sustainability Performance Report Assurance Statement
2-6 Activities, value chain and other business relationships	About Lockheed Martin 2022 Annual Report/Form 10-K 2022 Annual Report/Form 10-K: Business 2022 Annual Report/Form 10-K: Financial Statements 2022 Annual Report/Form 10-K: Raw Materials, Suppliers and Seasonality
2-7 Employees	About Lockheed Martin 2022 Annual Report/Form 10-K 2022 Annual Report/Form 10-K: Workforce Demographics 2022 Sustainability Performance Report: Inclusion and Equity 2022 ESG Performance Index: Workplace Demographics
2-8 Workers who are not employees	About Lockheed Martin 2022 Annual Report/Form 10-K 2022 Annual Report/Form 10-K: Workforce Demographics 2022 Sustainability Performance Report: Inclusion and Equity 2022 ESG Performance Index: Workplace Demographics
2-9 Governance structure and composition	ESG Governance 2023 Proxy Statement: Sustainability Governance Structure 2023 Proxy Statement: Corporate Governance
2-10 Nomination and selection of the highest governance body	2023 Proxy Statement: Corporate Governance 2023 Proxy Statement: Proposal 1

2-11 Chair of the highest governance body	2023 Proxy Statement: Corporate Governance
	2022 Sustainability Performance Report: 2025 Sustainability Management Plan
	Core Issues Assessment Process
2-13 Delegation of responsibility for managing impacts	2023 Proxy Statement: Stockholder Engagement
2-13 Detegation of responsibility for managing impacts	2023 Proxy Statement: Sustainability Governance Structure
	2023 Proxy Statement: Corporate Governance
	2023 Proxy Statement: Board Oversight of Risk
2-14 Role of the highest governance body in sustainability	2023 Proxy Statement: Corporate Governance
reporting	2023 Floxy Statement: Corporate Governance
2-15 Conflicts of interest	2023 Proxy Statement: Corporate Governance
	Since Lockheed Martin is a publicly traded company, any stockholder or interested person may communicate with the
	independent Lead Director or with the non-management directors as a group as follows:
	By Email: lead.director@lmco.com
2-16 Communication of critical concerns	By Mail: Independent Lead Director or Non-Management Directors, c/o Senior Vice President, General Counsel and
2-16 Communication of Critical Concerns	Corporate Secretary, Lockheed Martin Corporation, 6801 Rockledge Drive, Bethesda, MD 20817.
	Corporate Secretary, Euckneed Martin Corporation, ooor Nockledge Drive, Detriesda, MD 20017.
	2023 Proxy Statement: Frequently Asked Questions
	If we identify any critical risks to our company, management develops action plans to mitigate the risks to an acceptable level.
2-17 Collective knowledge of the highest governance body	2023 Proxy Statement: Summary of Director-Nominees' Core Competencies
2-18 Evaluation of the performance of the highest governance body	2023 Proxy Statement: Annual Incentive Goals and Results
2-19 Remuneration policies	2023 Proxy Statement: Compensation Discussion and Analysis
2-20 Process to determine remuneration	2023 Proxy Statement: Compensation Discussion and Analysis
2-20 Process to determine remuneration	2023 Proxy Statement: Executive Compensation
0.04 A	2023 Proxy Statement: CEO Pay Ratio
2-21 Annual total compensation ratio	Lockheed Martin does not disclose percentage increase in annual total compensation ratio.
2.22 Claterant on analysis able development attacks	Supporting Sustainable Development
2-22 Statement on sustainable development strategy	2022 Sustainability Performance Report: Message from our Chairman, President and Chief Executive Officer
	About Lockheed Martin
	Code of Ethics and Business Conduct
	Supplier Code of Conduct
2-23 Policy commitments	TCFD-Aligned Climate-Related Risks and Opportunities Report
	ESG Governance
	2022 Sustainability Performance Report: Workplace Safety
	2022 Sustainability Performance Report: Energy Management
2-24 Embedding policy commitments	2022 ESG Performance Index
2-24 Embedding policy Commitments	2022 Annual Report/Form 10-K: Workforce Demographics
	Corporate Ethics Hotline
2-25 Processes to remediate negative impacts	Code of Ethics and Business Conduct
2 20 1 10ce33e3 to l'ellieulate liegative lilipacts	Human Rights
	2022 Sustainability Performance Report: Modeling Business Integrity

Leadership

51	<b>2022 Sustainability Performance Report</b> https://sustainability.lockheedmartin.com	About This Report	Leadership	Our Sustainability Approach	Our Sustainability Priorities	ESG Performance Index
	•					

2-27 Compliance with laws and regulations	Lockheed Martin's activities are conducted in compliance with the laws and regulations of the countries in which we operate, except where such laws conflict with U.S. law, and our compliance with them is reinforced by our robust integrated assurance program and Board of Directors oversight of our enterprise risk management process.					
	2022 Annual Report/Form 10-K: Note 14 – Legal Proceedings, Commitments and Contingencies					
2-28 Membership associations	2022 CDP Climate Change Disclosure: C12. Engagement 2022 Climate Lobbying Assessment Report					
2-29 Approach to stakeholder engagement	Core Issues Assessment Process 2022 Sustainability Performance Report: 2025 Sustainability Management Plan 2022 Sustainability Performance Report Assurance Statement 2023 Proxy Statement: Our Alignment with Governance Standards 2023 Proxy Statement: Our Stockholder Engagement Program CPS-803 Corporate Sustainability Policy					
	The Lockheed Martin sustainability stakeholder engagement process is guided by our Corporate Policy Statement on Sustainability, CPS-803. The Director, Enterprise Risk and Sustainability is responsible for an annual engagement plan providing nternal and external strategies for education, memberships, academic connections, association recognition events, conferences and publications related to sustainability.					
2-30 Collective bargaining agreements	2022 ESG Performance Index 2022 Annual Report/Form 10-K: Workforce Demographics					
GRI 3: MATERIAL TOPICS 2021						
3-1 Process to determine material topics	Core Issues Assessment Process					
3-2 List of material topics	2022 Sustainability Performance Report: 2025 Sustainability Management Plan					
3-3 Management of material topics	2025 SMP Management					
GRI 201: ECONOMIC PERFORMANCE 2016						
201-1 Direct economic value generated and distributed	2022 ESG Performance Index: Company Profile					
201-2 Financial implications and other risks and opportunities due to climate change	2022 ESG Performance Index: Climate					
GRI 204: PROCUREMENT PRACTICES 2016						
204-1 Proportion of spending on local suppliers	2022 ESG Performance Index: Supply Chain					
GRI 205: ANTI-CORRUPTION 2016						
205-1 Operations assessed for risks related to corruption	2022 ESG Performance Index: Ethics and Anti-Corruption: Operations Assessed for Risk					
205-2 Communication and training about anti-corruption policies	2022 ESG Performance Index: Ethics and Anti-Corruption: Communication and Training					
205-3 Confirmed incidents of corruption and actions taken	2022 ESG Performance Index: Ethics and Anti-Corruption: Incidents					
GRI 302: ENERGY 2016						
302-1 Energy consumption within the organization	2022 ESG Performance Index: Energy					
302-3 Energy intensity	2022 ESG Performance Index: Energy					
302-4 Reduction of energy consumption	2022 ESG Performance Index: Energy					
GRI 303: WATER AND EFFLUENTS 2018						
303-1 Interactions with water as a shared resource	2022 ESG Performance Index: Water					
303-5 Water consumption	2022 ESG Performance Index: Water					
303-5 Water consumption	2022 ESG Performance index: water					

GRI 305: EMISSIONS 2016	
305-1 Direct (Scope 1) GHG emissions	2022 ESG Performance Index: Emissions
305-2 Energy indirect (Scope 2) GHG emissions	2022 ESG Performance Index: Emissions
305-3 Other indirect (Scope 3) GHG emissions	2022 ESG Performance Index: Emissions
GRI 306: WASTE 2020	
306-2 Management of significant waste-related impacts	2022 ESG Performance Index: Waste
306-3 Waste generated	2022 ESG Performance Index: Waste
306-4 Waste diverted from disposal	2022 ESG Performance Index: Waste
306-5 Waste directed to disposal	2022 ESG Performance Index: Waste
GRI 308: SUPPLIER ENVIRONMENTAL ASSESSMENT 2016	
308-1 New suppliers that were screened using environmental criteria	2022 ESG Performance Index: Supply Chain
GRI 401: EMPLOYMENT 2016	
401-1 New employee hires and employee turnover	2022 ESG Performance Index: Workplace Demographics
401-3 Parental leave	2022 ESG Performance Index: Benefits: Parental Leave
GRI 403: OCCUPATIONAL HEALTH AND SAFETY 2018	
403-1 Occupational health and safety management system	2022 ESG Performance Index: Environment, Safety and Health Management
403-2 Hazard identification, risk assessment, and incident investigation	2022 ESG Performance Index: Health and Safety
403-4 Worker participation, consultation, and communication on occupational health and safety	2022 ESG Performance Index: Health and Safety
403-9 Work-related injuries	2022 ESG Performance Index: Health and Safety
GRI 404: TRAINING AND EDUCATION 2016	
404-1 Average hours of training per year per employee	2022 ESG Performance Index: Employee Training and Development
404-3 Percentage of employees receiving regular performance and career development reviews	2022 ESG Performance Index: Employee Training and Development
GRI 405: DIVERSITY AND EQUAL OPPORTUNITY 2016	
405-1 Diversity of governance bodies and employees	2022 ESG Performance Index: Workplace Demographics
GRI 406: NON-DISCRIMINATION 2016	
406-1 Incidents of discrimination and corrective actions taken	2022 ESG Performance Index: Ethics and Anti-Corruption
GRI 414: SUPPLIER SOCIAL ASSESSMENT 2016	
414-1 New suppliers that were screened using social criteria	2022 ESG Performance Index: Supply Chain
414-2 Negative social impacts in the supply chain and actions taken	2022 ESG Performance Index: Supply Chain
GRI 415: PUBLIC POLICY 2016	
415-1 Political contributions	2022 ESG Performance Index: Political Contributions
GRI 416: CUSTOMER HEALTH AND SAFETY 2016	
416-1 Assessment of the health and safety impacts of product and service categories	2022 ESG Performance Index: Product Safety
GRI 418: CUSTOMER PRIVACY	
418-1 Substantiated complaints concerning breaches of customer privacy and losses of customer data	2022 ESG Performance Index: Data Security
	·

# Forward-Looking Statements

This report contains statements which, to the extent not recitations of historical fact, constitute forward-looking statements within the meaning of the federal securities laws. The words "will," "enable," "expect," "plan," "forecast," "anticipate," "continue," "achieve," "scheduled," "estimate," "believe," "intend," "aim," "orient," "goal," and similar expressions are intended to identify forward-looking statements. Statements and assumptions with respect to achievement of goals and objectives; anticipated actions to meet goals and objectives; allocation of resources; planned, encouraged or anticipated actions; planned performance of technology; or other efforts are also examples of forward-looking statements.

Forward-looking statements are based on our current expectations and assumptions, are not guarantees of future performance, and are subject to risks and uncertainties. Actual results could differ materially due to factors such as (i) the availability of funding for the programs described in this report; (ii) our ability to achieve reductions in energy use, greenhouse gas emissions and other sustainability goals and objectives; (iii) changes in our priorities as well as changes in the priorities of our customers and suppliers; (iv) the amount of our future investments; (v) the accuracy of our estimates and assumptions; (vi) the future effect of legislation, rulemaking and changes in policy; (vii) the impact of acquisitions or divestitures or other changes in our employee or product and service base; (viii) the competitive environment; (ix) the ability to attract and retain personnel and suppliers with technical and other skills; (x) the success of our diversity and inclusion initiatives; (xi) the success of technologically developed solutions; (xiii) the willingness of suppliers to adopt and comply with our programs; (xiii) the impact of cyber or other security threats or other disruptions to our business; and (xiv) global economic, business, political, and climate conditions.

These are only some of the factors that may affect the forward-looking statements contained in this report. For further information regarding risks and uncertainties associated with our business, please refer to our U.S. Securities and Exchange Commission (SEC) filings including our Annual Report on Form 10-K for the year ended December 31, 2022 and our subsequent Quarterly Reports on Form 10-Q, which can be obtained at our website www.lockheedmartin.com/investor or through the website maintained by the SEC at www.sec.gov. The forward-looking statements in this report are intended to be subject to the safe harbor protection provided by federal securities laws.

